

- STORAGE CUPBOARDS SERIES PERFOM
- SLIDING DOOR CABINETS SERIES PERFOM
- CONTAINER CABINETS SERIES PERFOM
- LOCKERS SERIES PERFOM

VERSATILE

NORMAL AND FULL EXTENSION DRAWERS

SEVERAL ACCESSORIES SERIES

STRONG AND RELIABLE



LENGTH = 512 mm DEPTH = 555 mm (24x27 Eh)



FLOOR FIXING SET



- 2 "HILTI" plugs for concrete floors ≥ to classes B25/RBK250/MPA 25 N/mm²
- Recommended traction of the plug: 2.9 KN
- Plug diameter: Ø 6 mm

ORD. NO. F AG 9204 00 99

CABINET

ORD. NO.

F AA 1100 04 08

Dimensions mm 512x555x1000 h

Tools excluded

CABINET WITH WRITING DESK

ORD. NO.

F AA 0110 01 08

Dimensions mm 512x555x1270 h







SUPPLEMENTARY PARTS



ORD. NO. R CSC 0002 00

■ Master key. This type of key opens all the 45 and 46 series locks. ORD. NO. R CSC 0001 00









Top shelf load capacity 80 kg



ORD. NO. **SHELVES**

F AA 1100 51 04

Cabinet with 2 shelves depth 500 mm load capacity 100 kg

Cabinet load capacity: 250 kg

Dimensions mm 512x555x1000 h



ORD. NO. **DRAWERS**

F AA 1100 53 04

Cabinet with 2 shelves depth 500 mm load capacity 100 kg

1 normal extension drawer load capacity 50 kg

Cabinet load capacity: 250 kg

Dimensions mm 512x555x1000 h



ORD. NO. **DRAWERS**

F AA 1100 56 04

Cabinet with 1 shelf depth 500 mm load capacity 100 kg

3 normal extension drawers load capacity 50 kg

Cabinet load capacity: 250 kg

Dimensions mm 512x555x1000 h



ORD. NO.

DRAWERS

F AA 1100 54 04

Cabinet with 1 shelf depth 500 mm load capacity 100 kg

2 normal extension drawers load capacity 50 kg

Cabinet load capacity: 250 kg

Dimensions mm 512x555x1000 h



ORD. NO.

DRAWERS

F AA 0110 01 04

Cabinet with 1 shelf depth 500 mm load capacity 100 kg

1 writing desk top with normal extension drawer load capacity 50 kg Cabinet load capacity: 250 kg

Dimensions mm 512x555x1270 h

KEY

RAL 7000 F......01

6011 F..02

RAL 5012 F..04 RAL 7035 F..08

Normal extension (87%)

If the cabinet is with drawers it must be fixed to the floor or to the wall

All indicated loads are net and refer to evenly distributed weights

Partitioning material see page **A224-A225**




LENGTH = 512 mm DEPTH = 555 mm (24x27 Eh)

EMPTY CABINET WITH DOOR



If one or more drawers are fitted, the cabinets must be fixed to the floor or to the wall. If the cabinets are placed one on the top of the other, they must be fixed to the wall.



ORD. NO.

F AA 1100 00 04

Cabinet load capacity: 250 kg

Dimensions mm 512x555x1000 h

Internal dimensions mm 480x500x850 h

The FAA 1100 series cabinets are supplied as standard with 2 floor fixing brackets and 2 wall fixing brackets.

ADJUSTABLE SHELF DEPTH 500 mm



ORD. NO.

F AC 2100 01 99

Complete with 4 hooks

Load capacity: 100 kg

The depth of this shelf is suitable for the following containers:

size 4A2 / size 4 / size 4A5

Dimensions mm 483x500x35 h



size 4A2



size 4

Containers see page G28-G30



size 4A5

NORMAL EXTENSION DRAWERS 24x27 EH



ORD. NO.

F AC 1100 00 04

Normal extension drawer load capacity: 50 kg

Internal dimensions mm 396x447x85 h

TELESCOPIC EXTENSION DRAWERS 24x27 EH



ORD. NO.

F AC 1150 00 04

Full extension drawer load capacity: 100 kg Internal dimensions mm 396x447x85 h







KEY •

- Normal extension (87%) ■ Full telescopic extension (100%)
- If the cabinet is with drawers it must be fixed to the floor or to the wall
- All indicated loads are net and refer to evenly distributed weights

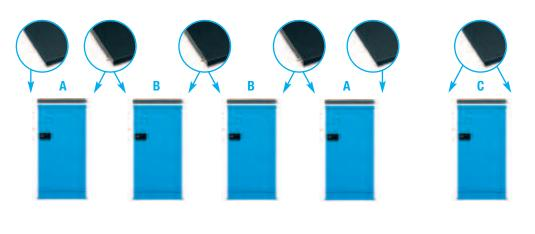


TOP SHELF WITH 3 EDGES





UPPER MDF TOP WITH RUBBER OR PVC COVERING DIMENSIONS 512x555x31,5 mm H








Detail of the oil-resistant rubber









ORD. NO.

F UZ 3050 11 07
MDF top with rubber covering
Side profile
For end cabinets
Oil-resistant rubber mat

ORD. NO.

F UZ 3050 12 07
MDF top with rubber covering
No side profile
For additional central cabinets
Oil-resistant rubber mat

ORD. NO.

F UZ 3050 13 07
MDF top with rubber covering
0 -!-

2 side profiles For single cabinet

Oil-resistant rubber mat







LENGTH = 1023 mm DEPTH = 555 mm (24/54x27 Eh)



FLOOR FIXING SET



- 2 "HILTI" plugs for concrete floors ≥ to classes B25/RBK250/MPa 25 N/mm²
- Recommended traction of the plug: 2.9 KN
- Plug diameter: Ø 6 mm

ORD. NO. F AG 9204 00 99

CABINET

ORD. NO.

F AA 1200 S1 01

- 1 normal extension drawer, 3 adjustable shelves,
- 3 vertical partitions, 3 shelf dividers, 1 size 4 container,
- 5 Multibox containers with safety rods, 6 guides for Multibox, 1 top shelf with oil-resistant rubber mat.

Dim. mm 1023x555x1000 h

Tools and drawer layout set excluded

CABINET

ORD. NO.

F AA 1200 01 04

- 1 F AA 1200 51 04 cabinet complete with 2 adjustable shelves
- 1 F AC 4200 01 07 top shelf with oil-resistant rubber mat
- Dimensions mm 1023x555x1000 h

Tools excluded

RAL 7000 F.01 RAL 6011 F.02 RAL 5012 F.04 RAL 7035 F.08







SUPPLEMENTARY PARTS •

■ **Spare key.** Always indicate the number on the cylinder lock of the key to be replaced.

ORD. NO. R CSC 0002 00

Master key. This type of key opens all the 45 and 46 series locks. ORD. NO. R CSC 0001 00



LENGTH = 1023 mm DEPTH = 555 mm (24/54x27 Eh)

CABINETS SERIES PERFOM A120

Top shelf load capacity 80 kg



ORD. NO.

SHELVES

F AA 1200 51 04

Cabinet with 2 shelves depth 500 mm load capacity 100 kg

Cabinet load capacity: 600 kg

Dimensions mm 1023x555x1000 h



ORD. NO.

DRAWERS

F AA 1200 52 04

2

Cabinet with 2 shelves depth 500 mm load capacity 100 kg

1 pair of normal extension drawers load capacity 50 kg

Cabinet load capacity: 600 kg

Dimensions mm 1023x555x1000 h



ORD. NO.

DRAWERS

F AA 1200 54 04

Cabinet with 1 shelf depth 500 mm load capacity 100 kg

2 pairs of normal extension drawers load capacity 50 kg

Cabinet load capacity: 600 kg

Dimensions mm 1023x555x1000 h



ORD. NO.

DRAWERS

F AA 1200 53 04

Cabinet with 1 shelf depth 500 mm load capacity 100 kg

1 normal extension drawer load capacity 50 kg

1 pair of normal extension drawers load capacity 50 kg

Cabinet load capacity: 600 kg

Dimensions mm 1023x555x1000 h



ORD. NO.

DRAWERS

F AA 1200 55 04

Cabinet with 1 shelf depth 500 mm load capacity 100 kg

2 normal extension drawers load capacity 50 kg

Cabinet load capacity: 600 kg

Dimensions mm 1023x555x1000 h

KEY



6011 F..02

RAL 5012 F..04 RAL 7035 F..08



- Normal extension (87%)
- If the cabinet is with drawers it must be fixed to the floor or to the wall
- All indicated loads are net and refer to evenly distributed weights

Partitioning material see page **A224-A225**




LENGTH = 1023 mm DEPTH = 555 mm (24/54x27 Eh)

EMPTY CABINET WITH DOOR



If one or more drawers are fitted, the cabinets must be fixed to the floor or to the wall. If the cabinets are placed one on the top of the other, they must be fixed to the wall.



ORD. NO.

F AA 1200 00 04

Cabinet load capacity: 600 kg

Dimensions mm 1023x555x1000 h

Internal dimensions mm 990x500x850 h

The FAA 1200 series cabinets are supplied as standard with 2 floor fixing brackets, 2 wall fixing brackets and 2 levelling devices.

ADJUSTABLE SHELF DEPTH 500 mm



ORD. NO.	STRENGTHENING BAR	LOAD CAPACITY kg	
F AC 2500 01 99	0	100	
F AC 2500 03 99	1	180	
Complete with 4 hooks			

The depth of this shelf is suitable for the following containers: size 4A2 / size 4 / size 4A5

Dimensions mm 995x500x35 h



size 4A2




Containers see page G28-G30



size 4A5

size 4

PAIR OF NORMAL AND TELESCOPIC EXTENSION **DRAWERS 24x27 EH**



ORD. NO.	EXTENSION	
F AC 1600 00 04	NORMAL	
F AC 1650 00 04	TELESCOPIC	
Normal extension drawer load capacity: 50 kg		
Full extension drawer load capacity: 60 kg		
Internal dimensions mm 396x447x85 h (each drawer)		

5012 F.......04 RAL 7035 F.......08 Partitioning

material see page A224-

NORMAL AND TELESCOPIC EXTENSION DRAWERS 54x27 EH



KEY •

A225

- Normal extension (87%)
- Full telescopic extension (100%)
- If the cabinet is with drawers it must be fixed to the floor or to the wall
- All indicated loads are net and refer to evenly distributed weights



TELESCOPIC EXTENSION SUSPENSION FOLDER FRAME FOR SUSPENSION FOLDER DIN A4

ORD. NO.


F AC 7500 00 07

The suspension folder frames are supplied with telescopic extension guide rails (100% extension) with 30 kg load capacity.

Overall dimensions: 990x500 mm

For suspension folders DIN A4



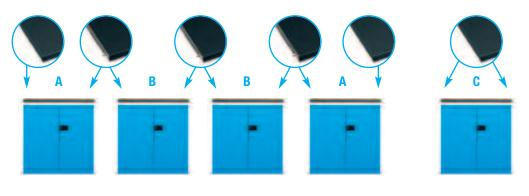




For cabinet F AA 1200

Dimensions mm 1023x555x20 h

UPPER MDF TOP WITH RUBBER OR PVC COVERING DIMENSIONS 1023x555x31,5 mm H



ORD. NO. F UZ 9999 00 00

Perforation of the cabinet top shelf for MDF top fixing.



Detail of the oil-resistant rubber





ORD. NO.

F UZ 3060 11 07

MDF top with rubber covering

Side profile

For end cabinets

Oil-resistant rubber mat



ORD. NO.

F UZ 3060 12 07

MDF top with rubber covering

No side profile

For additional central cabinets

Oil-resistant rubber mat



ORD. NO.

F UZ 3060 13 07

MDF top with rubber covering

2 side profiles

For single cabinet

Oil-resistant rubber mat









LENGTH = 1194 mm DEPTH = 555 mm (24/64x27 Eh)



FLOOR FIXING SET



- 2 "HILTI" plugs for concrete floors ≥ to classes B25/RBK250/MPA 25 N/mm²
- Recommended traction of the plug: 2.9 KN
- Plug diameter: Ø 6 mm

ORD, NO. F AG 9204 00 99

CABINET ORD. NO.

F AA 1500 01 08

- 1 F AA 1500 51 08 cabinet complete with 2 adjustable shelves
- 1 F AC 4300 01 07 top shelf with oil resistant rubber mat

Dimensions mm 1194x555x1000 h

Tools excluded

CABINET ORD. NO.

F AA 1500 S2 04

- 1 pair of normal extension drawers
- 3 adjust. shelves, 3 vertical partitions, 3 shelf dividers
- 7 Multibox containers with safety rods
- 8 guides for Multibox, 1 size 4 container
- 1 top shelf with oil-resistant rubber mat

Dim. mm 1194x555x1000 h Tools excluded







SUPPLEMENTARY PARTS



ORD. NO. R CSC 0002 00

■ Master key. This type of key opens all the 45 and 46 series locks. ORD. NO. R CSC 0001 00







LENGTH = 1194 mm DEPTH = 555 mm (24/64x27 Eh)

CABINETS SERIES PERFOM A140



ORD. NO.

F AA 1500 51 04

Cabinet with 2 shelves depth 500 mm load capacity 100 kg

Cabinet load capacity: 600 kg

Dimensions mm 1194x555x1000 h

Central lock



ORD. NO.

DRAWERS 2

SHELVES

2

F AA 1500 52 04

Cabinet with 1 shelf depth 500 mm load capacity 100 kg

1 pair of normal extension drawers load capacity 50 kg

Cabinet load capacity: 600 kg

Dimensions mm 1194x555x1000 h

Central lock



Top shelf load capacity 80 kg

ORD. NO.

DRAWERS

F AA 1500 55 04

Cabinet with 1 shelf depth 500 mm load capacity 100 kg

1 normal extension drawer load capacity 50 kg

1 pair of normal extension drawers load capacity 50 kg

Cabinet load capacity: 600 kg

Dimensions mm 1194x555x1000 h

Central lock



ORD. NO.

DRAWERS

F AA 1500 56 04

Cabinet with 1 shelf depth 500 mm load capacity 100 kg

2 pairs of normal extension drawers load capacity 50 kg

Cabinet load capacity: 600 kg

Dimensions mm 1194x555x1000 h

Central lock



ORD. NO.

DRAWERS

F AA 1500 57 04

Cabinet with 1 shelf depth 500 mm load capacity 100 kg

2 normal extension drawers load capacity 50 kg

Cabinet load capacity: 600 kg

Dimensions mm 1194x555x1000 h

Central lock

KEY

RAL 7000 F.......01 RAL 6011 F.......02

RAL 5012 F..04 RAL 7035 F..08



- Normal extension (87%)
- Full telescopic extension (100%)
- If the cabinet is with drawers it must be fixed to the floor or to the wall
- All indicated loads are net and refer to evenly distributed weights

Partitioning material see page A224-A225




LENGTH = 1194 mm DEPTH = 555 mm (24/64x27 Eh)

EMPTY CABINET WITH DOOR



If one or more drawers are fitted, the cabinets must be fixed to the floor or to the wall. If the cabinets are placed one on the top of the other, they must be fixed to the wall.



ORD. NO.

F AA 1500 00 04

Cabinet load capacity: 600 kg

Dimensions mm 1194x555x1000 h

Internal dimensions mm 1160x500x850 h

The FAA 1500 series cabinets are supplied as standard with 2 floor fixing brackets, 2 wall fixing brackets and 2 levelling devices.

ADJUSTABLE SHELF DEPTH 500 mm



ORD. NO.	STRENGTHENING BAR	LOAD CAPACITY kg	
F AC 2550 01 99	0	100	
F AC 2550 03 99	1	180	
Complete with 4 hooks			

The depth of this shelf is suitable for the following containers:

size 4A2 / size 4 / size 4A5

Dimensions mm 1165x500x35 h



size 4A2




Containers see page G28-G30



size 4A5

size 4

PAIR OF NORMAL AND TELESCOPIC EXTENSION **DRAWERS 27x27 EH**



ORD. NO.	EXTENSION	
F AC 1700 00 04	NORMAL	
F AC 1750 00 04	TELESCOPIC	
Normal extension drawer load capacity: 50 kg		
Full extension drawer load capacity: 60 kg		
Internal dimensions mm 447x447x85 h (each drawer)		

NORMAL AND TELESCOPIC EXTENSION DRAWERS 64x27 EH



AL 7000 F.......01 RAL 6011 F.......02 RAL 5012 F.......04 RAL 7035 F.......08 Partitioning material see

page A224-A225

Normal extension (87%)

KEY •

■ Full telescopic extension (100%)

If the cabinet is with drawers it must be fixed to the floor or to the wall





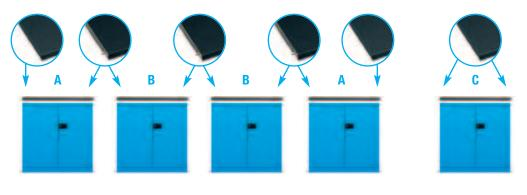


F AC 4300 01 07

For cabinet F AA 1500

Dimensions mm 1194x555x20 h

UPPER MDF TOP WITH RUBBER OR PVC COVERING DIMENSIONS 1194x555x31,5 mm H





Perforation of the cabinet top shelf for MDF top fixing.



Detail of the oil-resistant rubber







F UZ 3070 11 07

MDF top with rubber covering

Side profile

For end cabinets

Oil-resistant rubber mat



ORD. NO.

F UZ 3070 12 07

MDF top with rubber covering

No side profile

For additional central cabinets

Oil-resistant rubber mat



ORD. NO.

F UZ 3070 13 07

MDF top with rubber covering

2 side profiles

For single cabinet

Oil-resistant rubber mat



INFO










PERFOM-LOOK CABINETS SERIES PERFOM-LOOK

PERFORATED PANEL FOR WALL FIXING



Set of hooks see page C66

Supplied without fixing plugs.



EXAMPLE INCLUDING:

ORD. NO.

F AA ZA02 00 04

1 cabinet ORD. NO. F AA 1250 01 04 with 2 adjustable shelves

1 cabinet ORD. NO. F AA 1240 01 04 with 2 adjustable shelves

1 cabinet ORD. NO. F AA 1200 00 04 with 2 adjustable shelves

1 cabinet ORD. NO. **F AA 1200 00 04** with 4 adjustable shelves + 23 Multibox containers + 3 containers

1 cabinet ORD. NO. F AA 1400 00 04 with 4 adjustable shelves

4 perforated panels ORD. NO. F BL 1220 00 04

1 set of 95 hooks ORD. NO. F BL 9517 00 99

2 MDF tops wiyh rubber mat ORD. NO. F UZ 3060 11 07

10 non-slip mattings ORD. NO. F PX 2541 00 01

14 edging pieces ORD. NO. F PX 0241 00 05

2 corner pieces ORD. NO. F PX 0741 00 05





INFO -

PERFOM-LOOK

CABINETS SERIES PERFOM-LOOK



LENGTH = 1023 mm DEPTH = 400 mm



FLOOR FIXING SET



- 2 "HILTI" plugs for concrete floors ≥ to classes B25/RBK250/MPA 25 N/mm²
- Recommended traction of the plug: 2.9 KN
- Plug diameter: Ø 6 mm

ORD. NO. F AG 9204 00 99

CABINET ORD. NO.

F AA 1303 S1 08

4 adjustable shelves, 8 size 1 blue containers

20 size 2 grey containers

8 size 3A2 blue containers, 8 size 3 blue containers

8 container rails

2 perforated panels, 1 set of 92 hooks

Dim. mm 1023x400x2000 h

CABINET ORD. NO.

F AA 1302 03 08

4 adjustable shelves

Dimensions mm 1023x400x2000 h







SUPPLEMENTARY PARTS

Tools excluded



ORD. NO. R CSC 0002 00

■ Master key. This type of key opens all the 45 and 46 series locks. ORD. NO. R CSC 0001 00











ORD. NO. **SHELVES**

F AA 1303 02 04

Cabinet with 4 perforated panels, 1 shelf depth 250 mm load capacity 25 kg Load capacity: 800 kg. Dimensions mm 1023x400x2000 h

Load capacity of each individual door with perforated panels: 40 kg

ORD. NO. F AA 1303 52 04

Including: 1 cabinet ORD. NO. F AA 1303 02 04, 1 set of 142 hooks ORD. NO. F BL 9525 00 99, 1 set of 13 hooks ORD. NO. F BL 9539 00 99



ORD. NO. **SHELVES**

F AA 1300 01 04

Cabinet with 4 shelves depth 345 mm load capacity 100 kg

Load capacity: 800 kg

Dimensions mm 1023x400x2000 h



ORD. NO. **SHELVES**

F AA 1300 02 04

Cabinet with 6 shelves depth 345 mm load capacity 100 kg

Load capacity: 800 kg Dimensions mm 1023x400x2000 h

ORD. NO. F AA 1300 52 04

Including: 1 cabinet ORD. NO. F AA 1300 02 04, 28 size 3 grey containers

3 mm thickness polycarbonate doors



ORD. NO. **SHELVES**

F AA 1302 03 04

Cabinet with 4 shelves depth 345 mm load capacity 100 kg Load capacity: 800 kg

Dimensions mm 1023x400x2000 h

■ KEY

RAL 7000 F.01 RAL 6011 F.02 RAL 5012 F.04 RAL 7035 F.08





- The cabinets must be secured to the floor or to the wall
- The cabinets with perforated doors must be secured to the wall
- Top shelf load capacity 80 kg
- All indicated loads are net and refer to evenly distributed weights



LENGTH = 1023 mm DEPTH = 400 mm

EMPTY CABINET WITH DOORS



ORD. NO.

F AA 1300 00 04

Load capacity: 800 kg

Dimensions mm 1023x400x2000 h

Internal dimensions mm 995x345x1850 h

The FAA 1300 series cabinets are supplied as standard with 2 floor fixing brackets, 2 wall fixing brackets and 2 levelling devices.

EMPTY CABINET WITH DOORS WITH PERFORATED PANELS



ORD. NO.

F AA 1303 00 04

Load capacity: 800 kg

Load capacity of each individual doors: 40 kg

Dimensions mm 1023x400x2000 h

Internal dimensions mm 995x345x1850 h

The FAA 1303 series cabinets are supplied as standard with 2 floor fixing brackets, 2 wall fixing brackets and 2 levelling devices.

EMPTY CABINET WITH 3 mm THICKNESS POLYCARBONATE DOORS



ORD. NO.

F AA 1302 00 04

Load capacity: 800 kg

Dimensions mm 1023x400x2000 h

Internal dimensions mm 995x345x1850 h

The F AA 1302 series cabinets are supplied as standard with 2 floor fixing brackets, 2 wall fixing brackets and 2 levelling devices.









KEY •

- The cabinets must be secured to the floor or to the wall
- The cabinets with perforated doors must be secured to the wall
- Top shelf load capacity 80 kg
- All indicated loads are net and refer to evenly distributed weights





The depth of this shelf is suitable for the following containers: size 3A2 / size 3

This type of shelf can be fitted only if the perforated back panel is not






size 3 size 3A2



■ Containers see page G28-G30



With 2 guides

The depth of this shelf is suitable for the following containers: size 2

■ This type of shelf can be fitted even in the presence of the perforated back panel.





■ Containers see page G28-G30



The following containers can be hooked to this type of rail: size 1 / size 2

This type of rail can be applied to the doors with perforated panels or perforated panels fitted inside the cabinet.








■ Containers see page G28-G30



This type of panel is fitted inside the cabinet by means of 4 brackets complete of screws. A maximum of 4 panels can be fitted in height.



■ Hooks see page C66













All indicated loads are net and refer to evenly distributed weights





LENGTH = 1023 mm DEPTH = 555 mm (54x27 Eh) (24x27 Eh)



FLOOR FIXING SET



- 2 "HILTI" plugs for concrete floors ≥ to classes B25/RBK250/MPA 25 N/mm²
- Recommended traction of the plug: 2.9 KN
- Plug diameter: Ø 6 mm

ORD, NO. F AG 9204 00 99

CABINET ORD. NO.

F AA 1403 55 04

3 normal extension drawers, 8 adjustable shelves

40 size 1 blue containers

44 size 2 grey containers

16 size 3A2 blue containers

16 container rails

Dim. mm 1023x555x2000 h Tools excluded

CABINET ORD. NO.

F AA 1402 01 08

4 galvanised adjustable shelves

Dimensions mm 1023x555x2000 h

Tools excluded

AL 7000 F.......01 RAL 6011 F.......02



RAL 5012 F.......04 RAL 7035 F.......08 Partitioning

material see

page **A224-**A225



SUPPLEMENTARY PARTS •

Spare key. Always indicate the number on the cylinder lock of the key to be replaced.

ORD. NO. R CSC 0002 00

■ Master key. This type of key opens all the 45 and 46 series locks. ORD. NO. R CSC 0001 00





LENGTH = 1023 mm DEPTH = 555 mm (54x27 Eh) (24x27 Eh)

CABINETS SERIES PERFOM A130



■ The drawers in the cabinet have a maximum load capacity of 350 kg regardless of the load capacity of the cabinets.

■ Top shelf load capacity 80 kg

ORD. NO. **SHELVES** F AA 1400 01 04 Cabinet with 4 shelves depth 500 mm load capacity 100 kg Load capacity: 800 kg

Dimensions mm 1023x555x2000 h





Cabinet with 4 shelves depth 500 mm load capacity 100 kg

1 normal extension drawer load capacity (50 kg)

ORD. NO.	DRAWERS	
F AA 1400 02 04	3	
Cabinet with 4 shelves depth 500 mm load capacity 100 kg		
3 normal extension drawers load capacity (50 kg)		
Load capacity: 800 kg		

Load capacity: 800 kg Dimensions mm 1023x555x2000 h

F AA 1400 07 04

■ The cabinets must be secured to the floor or to the wall ■ Top shelf load capacity 80 kg Normal extension (87%)

Dimensions mm 1023x555x2000 h

All indicated loads are net and refer to evenly distributed weights

Partitioning material see page **A224-A225**





ORD. NO.





DRAWERS

LENGTH = 1023 mm DEPTH = 555 mm (54x27 Eh) (24x27 Eh)



ORD. NO.

DRAWERS

F AA 1400 11 04

9

Cabinet with 2 shelves depth 500 mm load capacity 100 kg

9 normal extension drawers load capacity 50 kg

Load capacity: 800 kg. Dimensions mm 1023x555x2000 h



ORD. NO.

SHELVES

F AA 1400 15 04

11

Cabinet with 11 shelves depth 500 mm load capacity 100 kg Load capacity: 800 kg. **Dimensions mm 1023x555x2000 h**

ORD. NO. F AA 1400 65 04

Including: 1 cabinet ORD. NO. F AA 1400 15 04,

3 size 272-4 blue stacking containers, 55 blue Multibox 3551, 11 blue Multibox 3051, 77 guides for Multibox, 66 safety rods for Multibox

RAL 7000 F.01 RAL 6011 F.02 RAL 5012 F.04 RAL 7035 F.08





KEY •

- The cabinets must be secured to the floor or to the wall
- Top shelf load capacity 80 kg
- Normal extension (87%)
- All indicated loads are net and refer to evenly distributed weights



ORD. NO.

SHELVES

F AA 1400 13 04

7

Cabinet with 7 shelves depth 500 mm load capacity 100 kg Load capacity: 800 kg. **Dimensions mm 1023x555x2000 h**

ORD. NO. F AA 1400 63 04


Including: 1 cabinet ORD. NO. **F AA 1400 13 04**12 size 4A2 blue containers, 12 size 4 grey containers. **Dimensions mm 1023x555x2000 h**

■ REQUEST CATALOGUE

For further information about multibox, please check catalogue ${\bf no.~400}$ section ${\bf G.}$

Cabinets with MULTIBOX are supplied with safety rods to prevent the container exiting completely and with guides rails for precise sliding.









EXAMPLE INCLUDING:

ORD. NO. **DRAWERS** F AA 1400 08 EF

Cabinet with 2 normal extension drawers, load capacity: 800 kg

Dimensions mm 1023x555x2000 h



■ The cabinets must be secured to the floor or to the wall ■ Top shelf load capacity 80 kg Normal extension (87%)









LENGTH = 1023 mm DEPTH = 555 mm (54x27 Eh) (24x27 Eh)



ORD. NO. SHELVES

F AA 1402 01 04

Cabinet with 4 shelves depth 500 mm load capacity 100 kg

4

Load capacity: 800 kg

Dimensions mm 1023x555x2000 h



ORD. NO. SHELVES

F AA 1402 03 04

Cabinet with 2 shelves depth 500 mm load capacity 100 kg

2 retractable frames for DIN A4 load capacity 30 kg

Load capacity: 800 kg. Dimensions mm 1023x555x2000 h



ORD. NO. SHELVES

F AA 1402 02 04

2

Cabinet with 2 perforated panels, 2 shelves depth 500 mm load capacity 100 kg Load capacity: 800 kg. **Dimensions mm 1023x555x2000 h**

ORD. NO. F AA 1402 52 04

Including: 1 cabinet ORD. NO. **F AA 1402 03 04**, 1 set of 43 hooks ORD. NO. **F BL 9515 00 99**

Dim. mm 1023x555x2000 h



ORD. NO. SHELVES

F AA 1402 04 04

Л

Cabinet with 2 perforated panels, 1 shelf depth 480 mm load capacity 50 kg 3 shelves depth 500 mm load capacity 100 kg

Load capacity: 800 kg. Dimensions mm 1023x555x2000 h

ORD. NO. F AA 1402 54 04

Including: 1 cabinet ORD. NO. **F AA 1402 04 04**, 6 size 4A2 blue containers, 6 size 4 grey containers, 1 set of 32 hooks ORD. NO. **F BL 9514 00 99 Dimensions mm 1023x555x2000 h**







A225

Partitioning material see page A224-

KEY =

- The cabinets must be secured to the floor or to the wall
- Top shelf load capacity 80 kg
- 3 mm thickness polycarbonate doors
- All indicated loads are net and refer to evenly distributed weights



LENGTH = 1023 mm DEPTH = 555 mm (54x27 Eh) (24x27 Eh)

ABINETS SERIES PERFOM A130



ORD. NO. **DRAWERS**

F AA 1402 05 04

3

Cabinet with 2 perforated panels, 1 shelf depth 480 mm load capacity 50 kg 1 shelf depth 500 mm load capacity 100 kg, 3 normal extension drawers 50 kg Load capacity: 800 kg. Dimensions mm 1023x555x2000 h

ORD. NO. F AA 1402 55 04

Including: 1 cabinet ORD. NO. F AA 1402 05 04, 1 set of 22 hooks ORD. NO. F BL 9522 00 99



ORD. NO. **DRAWERS**

F AA 1402 06 04

Cabinet with 3 perforated panels, 1 shelf depth 480 mm load capacity 50 kg

4 normal extension drawers load capacity 50 kg. Load capacity: 800 kg

Dimensions mm 1023x555x2000 h

ORD. NO. F AA 1402 56 04

Including: 1 cabinet ORD. NO. F AA 1402 06 04, 1 set of 95 hooks ORD. NO. F BL 9517 00 99

EXAMPLE INCLUDING:

F AA ZA03 00 08

- 1 cabinet ORD. NO. F AA 1550 01 08 with 2 adjustable shelves
- 1 cabinet ORD. NO. F AA 1540 01 08 with 5 adjustable shelves
- + 35 Multibox containers with safety rods
- + 40 guides for Multibox containers
- + 1 normal extension drawer
- 1 cabinet with polycarbonate doors ORD. NO. F AA 1402 00 08 with
- 4 adjustable shelves



RAL 7000 F.01 RAL 6011 F.02 RAL 5012 F.04 RAL 7035 F.08



- The cabinets must be secured to the floor or to the wall
- Top shelf load capacity 80 kg
- Normal extension (87%)
- 3 mm thickness polycarbonate doors
- All indicated loads are net and refer to evenly distributed weights

Partitioning material see page **A224-**A225



LENGTH = 1023 mm DEPTH = 555 mm (54x27 Eh) (24x27 Eh)



ORD. NO. **SHELVES**

F AA 1403 01 04

Cabinet with 5 shelves depth 345 mm load capacity 50 kg

2 shelves depth 500 mm load capacity 100 kg, 12 container rails

Load capacity: 800 kg. Dimensions mm 1023x555x2000 h

ORD. NO. F AA 1403 51 04

Including: 1 cabinet ORD. NO. F AA 1403 01 04, 48 size 1 blue containers, 5 size 2 grey containers, 20 size 3A2 blue containers, 9 size 4 grey containers Dimensions mm 1023x555x2000 h



ORD. NO. **DRAWERS**

F AA 1403 06 04

Cabinet with 4 shelves depth 345 mm load capacity 50 kg, 2 shelves depth 500 mm load capacity 100 kg, 12 container rails, 3 normal extension drawers load capacity 50 kg. Load capacity: 800 kg. Dimensions mm 1023x555x2000 h

ORD. NO. F AA 1403 56 04

Including: 1 cabinet ORD. NO. F AA 1403 06 04, 48 size 1 blue containers, 5 size 2 grey containers, 20 size 3A2 blue containers.

Dimensions mm 1023x555x2000 h



ORD. NO. **DRAWERS**

F AA 1403 05 04

Cabinet with 4 shelves depth 250 mm load capacity 25 kg 3 shelves depth 345 mm load capacity 50 kg, 1 shelf depth 500 mm load capacity 100 kg, 16 container rails, 3 normal extension drawers load capacity 50 kg. Load capacity: 800 kg. Dimensions mm 1023x555x2000 h

ORD. NO. F AA 1403 55 04

Including: 1 cabinet ORD. NO. F AA 1403 05 04, 40 size 1 blue containers, 44 size 2 grey containers, 16 size 3A2 blue containers.

Dimensions mm 1023x555x2000 h



ORD. NO. **SHELVES**

F AA 1403 08 04

Cabinet with 2 perforated panels, 4 shelves depth 345 mm load capacity 50 kg, 8 container rails. Load capacity: 800 kg

Dim. mm 1023x555x2000 h

ORD, NO. F AA 1403 58 04

Including: 1 cabinet ORD. NO. F AA 1403 08 04, 8 size 1 blue containers, 20 size 2 grey containers, 8 size 3A2 blue containers, 8 size 3 blue containers, 1 set of 92 hooks ORD. NO. F BL 9521 00 99. Dim. mm 1023x555x2000 h





Partitioning material see page **A224-**A225

- panels: 40 kg
- Load capacity of each individual door with perforated
- The cabinets must be secured to the floor or to the wall
- The cabinets with perforated doors must be secured to the wall
- Top shelf load capacity 80 kg
- Normal extension (87%)

KEY •

All indicated loads are net and refer to evenly distributed weights



LENGTH = 1023 mm DEPTH = 555 mm (54x27 Eh) (24x27 Eh)



ORD. NO.

SHELVES

F AA 1403 10 04

2

Cabinet with 2 perforated panels, 1 shelf depth 480 mm load capacity 50 kg, 1 shelf depth 500 mm load capacity 100 kg, 8 container rails

Load capacity: 800 kg

Dimensions mm 1023x555x2000 h

ORD. NO. F AA 1403 60 04

Including: 1 cabinet ORD. NO. **F AA 1403 10 04**, 8 size 1 blue containers, 16 size 2 grey containers, 1 set of 43 hooks ORD. NO. **F BL 9515 00 99 Dimensions mm 1023x555x2000 h**



ORD. NO.

DRAWERS

F AA 1403 14 04

4

Cabinet with 3 perforated panels, 1 shelf depth 480 mm load capacity 50 kg, 14 container rails, 4 normal extension drawers load capacity 50 kg

Load capacity: 800 kg. Dimensions mm 1023x555x2000 h

ORD. NO. F AA 1403 64 04

Including: 1 cabinet ORD. NO. **F AA 1403 14 04**, 14 size 1 blue containers, 28 size 2 grey containers, 1 set of 95 hooks ORD. NO. **F BL 9517 00 99**

CABINETS SERIES **PERFOM A130**



ORD. NO.

DRAWERS

F AA 1403 11 04

3

Cabinet with 2 perforated panels, 1 shelf depth 480 mm load capacity 50 kg, 1 shelf depth 500 mm load capacity 100 kg, 8 container rails

3 normal extension drawers load capacity 50 kg. Load capacity: 800 kg

Dimensions mm 1023x555x2000 h

ORD. NO. F AA 1403 61 04

Including: 1 cabinet ORD. NO. **F AA 1403 11 04**, 8 size 1 blue containers, 16 size 2 grey containers, 1 set of 22 hooks ORD. NO. **F BL 9522 00 99 Dimensions mm 1023x555x2000 h**



EXAMPLE INCLUDING:

ORD. NO.

SHELVES

F AA 1403 S1 01

1 cabinet ORD. NO. **F AA 1403 07 01**, 1 wooden worktop ORD. NO. **F AC 7620 00 00** 12 size 1 blue containers, 48 size 2 blue containers

Dimensions mm 1023x555x2000 h

Tools excluded




- The cabinets must be secured to the floor or to the wall
- The cabinets with perforated doors must be secured to the wall
- Top shelf load capacity 80 kg
- Normal extension (87%)
- All indicated loads are net and refer to evenly distributed weights

Partitioning material see page A224-A225

RAL 7000 F..01

Load capacity of each individual door with perforated panels: 40 kg

6011 F..02



LENGTH = 1023 mm DEPTH = 555 mm (54x27 Eh) (24x27 Eh)





Partitioning material see page **A224-**A225



SUPPLEMENTARY PARTS

■ Spare key. Always indicate the number on the cylinder lock of the key to be replaced.

ORD. NO. R CSC 0002 00

■ Master key. This type of key opens all the 45 and 46 series locks. ORD. NO. R CSC 0001 00



LENGTH = 1023 mm DEPTH = 555 mm (54x27 Eh) (24x27 Eh)

CABINETS SERIES PERFOM A220





ORD. NO.

SHELVES

F AA 1800 01 04

Cabinet with 4 shelves depth 500 mm load capacity 100 kg

Load capacity: 800 kg

Dimensions mm 1023x555x2200 h



ORD. NO.

DRAWERS

F AA 1800 02 04

Cabinet with 4 shelves depth 500 mm load capacity 100 kg,

3 normal extension drawers load capacity 50 kg. Load capacity: 800 kg

Dimensions mm 1023x555x2200 h













- The cabinets must be secured to the floor or to the wall
- The cabinets with perforated doors must be secured to the wall
- Top shelf load capacity 80 kg



Workstations: see page C4



LENGTH = 1023 mm DEPTH = 555 mm (54x27 Eh) (24x27 Eh)

CABINETS SERIES PERFOM

EMPTY CABINET WITH DOORS



EMPTY CABINET WITH DOORS WITH PERFORATED PANELS



EMPTY CABINET WITH 3 mm THICKNESS POLYCARBONATE DOORS



ORD. NO.

F AA 1400 00 04

Load capacity: 800 kg

Dimensions mm 1023x555x2000 h

Internal dimensions mm 995x500x1850 h

The F AA 1400 series cabinets are supplied as standard with 2 floor fixing brackets, 2 wall fixing brackets and 2 levelling devices.

ORD. NO.

F AA 1403 00 04

Load capacity: 800 kg

Load capacity of each individual door: 40 kg

Dimensions mm 1023x555x2000 h

Internal dimensions mm 995x500x1850 h

The F AA 1403 series cabinets are supplied as standard with 2 floor fixing brackets, 2 wall fixing brackets and 2 levelling devices.

ORD. NO.

F AA 1402 00 04

Load capacity: 800 kg

Dimensions mm 1023x555x2000 h

Internal dimensions mm 995x500x1850 h

The F AA 1402 series cabinets are supplied as standard with 2 floor fixing brackets, 2 wall fixing brackets and 2 levelling devices.

01 02 04 08

EMPTY CABINET WITH ROLLER SHUTTER

ORD. NO.

F AA 1800 00 04

Load capacity: 800 kg

Dimensions mm 1023x555x2200 h

Internal dimensions mm 995x500x1820 h

The F AA 1800 series cabinets are supplied as standard with 2 floor fixing brackets, 2 wall fixing brackets and 2 levelling devices.

■ The cabinets must be secured to the floor or to the wall. If one or more drawers are fitted, the cabinets must be secured to the floor or to the wall (if the drawers are fitted at a height over 1000 mm from the floor, the cabinet must be secured to the wall only). The cabinets with perforated doors must be secured to the wall.



■ The drawers in the cabinet have a maximum load capacity of 350 kg regardless of the load capacity of the cabinets.

PAIR OF NORMAL AND TELESCOPIC EXTENSION DRAWERS 24x27 EH



Normal extension drawer load capacity: 50 kg
Full extension drawer load capacity: 60 kg

Internal dim. mm 396x447x85 h (each drawer)

NORMAL AND TELESCOPIC EXTENSION DRAWERS 54x27 EH



 ORD. NO.
 EXTENSION

 F AC 1200 00 04
 NORMAL

 F AC 1250 00 04
 TELESCOPIC

Normal extension drawer load capacity: 50 kg
Full extension drawer load capacity: 100 kg

Internal dim. mm 906x447x85 h

TELESCOPIC EXTENSION SUSPENSION FOLDER FRAME FOR SUSPENSION FOLDER DIN A4



ORD. NO.

OVERALL DIM. mm

F AC 7500 00 07

990x500

The suspension folder frames are supplied with telescopic extension guide rails (100% extension) with 30 kg load capacity.

For suspension folders DIN A4

RAL 7000 F.......01

- 1 RAL 6011 F.......02 R
 - All indicated loads are net and refer to evenly distributed weights
- 5012 F........04 RAL 7035 F........08
 - Partitioning material see page A224-A225

KFY

- The cabinets must be secured to the floor or to the wall
- The cabinets with perforated doors must be secured to the wall
- Top shelf load capacity 80 kg (F AA 1400 /1402/1403)
- Normal extension (87%)
- Telescopic extension (100%)





The depth of this shelf is suitable for the following containers: size 4A2 / size 4 / size 4A5

■ This type of shelf can be fitted only if the **perforated back panel** is **not** fitted. It is **not** possible to fit Multibox series containers on **shelves with 1 strengthening bar.**








Containers see page G28-G30

The depth of this shelf is suitable for the following containers: size 4A2 / size 4 / size 4A5

■ This type of shelf can be fitted even in the presence of the perforated back panel.



size 4A5





■ Containers see page G28-G30

ADJUSTABLE SHELF
DEPTH 345 mm

ORD. NO.

DIM. mm

LOAD CAPACITY kg

F AC 2350 07 99

995x345x35 h

50

The depth of this shelf is suitable for the following containers: size 3A2 / size 3

■ This type of shelf can be fitted when the **perforated back panel** is used or when the size 1 containers are hooked on the perforated door panels.





Containers see page **G28-G30**

ADJUSTABLE SHELF
DEPTH 250 mm

ORD. NO.

DIM. mm

LOAD CAPACITY kg

F AC 2330 07 99

995x345x35 h

25

The depth of this shelf is suitable for the following containers: size 2

■ This type of shelf can be fitted when the perforated back panel is used or when the size 2 containers are hooked on the perforated door panels.



size 2



■ Containers see page G28-G30



The depth of this shelf is suitable for the following containers: size 1 / size 2

cabinet.

This type of rail can be applied to

the doors with perforated panels or to


the perforated panels fitted inside the



■ Containers see page G28-G30




■ This type of panel is fitted inside the cabinet by means of 4 brackets complete of screws. A maximum of 4 panels can be fitted in height.



Hooks see page C66

27x27 Eh / 64x27 Eh

CABINETS SERIES PERFOM A



ORD. NO.	FOR FRONT HEIGHTS
F FH 0100 01 00	100
Set including:	
1 Slotted partition	455 mm



ORD. NO.	FOR FRONT HEIGHTS
F FH 0100 02 00	100
Set including:	
1 Slotted partition	455 mm
1 Plain partition	200 mm
1 Plain partition	251 mm



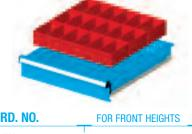
ORD. NO.	FOR FRONT HEIGHTS
F FH 0100 04 00	100
Set including:	
2 Slotted partitions	455 mm
3 Plain partitions	149 mm




ORD. NO.	FOR FRONT HEIGHTS
F FH 0100 07 00	100
Set including:	
9 Plastic boxes	150x150 mm



ORD. NO.	FOR FRONT HEIGHTS	
F FH 0100 08 00	100	
Set including:		
6 Plastic boxes	150x75 mm	
6 Plastic boxes	150x150 mm	




UKD. NU.	FOR FRONT HEIGHTS
F FH 0100 09 00	100
Set including:	
18 Plastic boxes	150x75 mm




ORD. NO.	FOR FRONT HEIGHTS	
F FH 0250 03 00	100	
Set including:		
3 Slotted partitions		455 mm
1 Slotted partition		600 mm
3 Plain partitions		149 mm
2 Plain partitions		166 mm
2 Plain partitions		302 mm



ORD. NO.	FOR FRONT HEIGHTS	
F FH 0250 04 00	100	I
Set including:		
3 Slotted partitions		455 mm
1 Plain partition		166 mm
3 Plain partitions		302 mm




ORD. NO.	FOR FRONT HEIGHTS	
F FH 0250 05 00	100	I
Set including:		
1 Slotted partition		455 mm
14 Plastic boxes		150x75 mm
14 Plastic boxes		150x150 mm



ORD. NO.	FOR FRONT HEIGHTS	
F FH 0250 06 00	100	
Set including:		
2 Slotted partitions		455 mm
2 Plain partitions		132 mm
2 Plain partitions		200 mm
10 Plastic boxes		150x75 mm
10 Plastic boxes		150x150 mm




ORD. NO.	FOR FRONT HEIGHTS
F FH 0050 01 00	100
Set including:	
1 Slotted partition	455 mm
2 Plain partitions	200 mm



ORD. NO.	FOR FRONT HEIGHTS
F FH 0050 02 00	100
Set including:	
2 Slotted partitions	455 mm
3 Plain partitions	132 mm



ORD. NO.	FOR FRONT HEIGHTS
F FH 0050 03 00	100
Set including:	
3 Slotted partitions	455 mm
4 Plain partitions	98 mm







ORD. NO.	FOR FRONT HEIGHTS
F FH 0050 08 00	100
Set including:	
3 Plastic boxes	150x75 mm
6 Plastic boxes	150x150 mm




ORD. NO.	FOR FRONT HEIGHTS
F FH 0050 09 00	100
Set including:	
15 Plastic boxes	150x75 mm



ORD. NO	FOR FRONT HEIGHTS	
F FH 0200 01 00	100	I
Set including:		
4 Slotted partitions		455 mm
4 Plain partitions		149 mm



ORD. NO.	FOR FRONT HEIGHTS	
F FH 0200 02 00	100	I
Set including:		
5 Slotted partitions		455 mm
10 Plain partitions		149 mm



ORD. NO.	FOR FRONT HEIGHTS	
F FH 0200 05 00	100	I
Set including:		
36 Plastic boxes		150x75 mm



ORD. NO.	FOR FRONT HEIGHTS	
F FH 0200 06 00	100	I
Set including:		
12 Plastic boxes		150x75 mm
12 Plastic boxes		150x150 mm

LENGTH = 2046 mm DEPTH = 450 mm



FLOOR FIXING SET



- 2 "HILTI" plugs for concrete floors ≥ to classes B25/RBK250/MPA 25 N/mm²
- Recommended traction of the plug: 2.9 KN
- Plug diameter: Ø 6 mm

ORD. NO. F AG 9204 00 99

CABINET

ORD. NO.

F AB 7100 03 08

Complete with:

- 4 galvanised adjustable shelves
- 1 centre support

Dim. mm 2046x450x2000 h Storage containers excluded

CABINET

ORD. NO.

F AB 7200 02 04

Complete with:

- 2 galvanised adjustable shelves
- 1 centre support

Dim. mm 2046x450x1200 h

CABINET

ORD. NO.

F AB 7302 01 01

Complete with:

8 galvanised adjustable shelves 1 centre support

Dim. mm 2046x450x2000 h

Tools excluded









SUPPLEMENTARY PARTS •



ORD. NO. R CSC 0002 00

■ Master key. This type of key opens all the 45 and 46 series locks. ORD. NO. R CSC 0001 00





4 mm thickness polycarbonate doors



LENGTH = 2046 mm DEPTH = 450 mm

ABINETS SERIES PERFOM A700



2

ORD. NO. **SHELVES**

F AB 7100 02 04

Cabinet with 2 shelves depth 370 mm load capacity 100 kg

1 centre support

Cabinet load capacity: 300 kg per compartment

Dimensions mm 2046x450x1000 h



ORD. NO. **SHELVES**

F AB 7200 03 04

Cabinet with 4 shelves depth 370 mm load capacity 100 kg

1 centre support

Cabinet load capacity: 300 kg per compartment

Dimensions mm 2046x450x1200 h

ORD. NO. F AB 7200 53 04

Including: 1 cabinet ORD. NO. F AB 7200 03 04, 2 size 2 grey containers, 8 size 3 blue containers



ORD. NO. **SHELVES**

F AB 7100 03 04

Cabinet with 4 shelves depth 370 mm load capacity 100 kg

1 centre support

Cabinet load capacity: 300 kg per compartment

Dimensions mm 2046x450x1000 h



ORD. NO. **SHELVES**

F AB 7200 06 04

Cabinet with 2 shelves depth 370 mm load capacity 100 kg

2 retractable frames for DIN A4 folders load capacity 30 kg

1 centre support

Cabinet load capacity: 300 kg per compartment

Dimensions mm 2046x450x1200 h



If the cabinet is with retractable frames it must be fixed to the floor or to the wall

Top shelf load capacity 80 kg

All indicated loads are net and refer to evenly distributed weights



KEY











LENGTH = 2046 mm DEPTH = 450 mm

CABINETS SERIES PERFOM A700



ORD. NO. SHELVES

F AB 7300 01 04 8

Cabinet with 8 shelves depth 370 mm load capacity 100 kg

1 centre support

Cabinet load capacity: 400 kg per compartment

Dimensions mm 2046x450x2000 h



ORD. NO. SHELVES

F AB 7300 05 04

Cabinet with 4 shelves depth 370 mm load capacity 100 kg

4 retractable frames for DIN A4 folders load capacity 300 kg

1 centre support

Cabinet load capacity: 400 kg per compartment

Dimensions mm 2046x450x2000 h



ORD. NO. SHELVES

F AB 7300 03 04

Cabinet with 10 shelves depth 370 mm load capacity 100 kg, 1 centre support

10

Cabinet load capacity: 400 kg per compartment

Dimensions mm 2046x450x2000 h

ORD. NO. F AB 7300 53 04

Including: 1 cabinet ORD. NO. **F AB 7300 03 04**, 6 size 2 grey containers, 8 size 3A2 blue containers, 16 size 3 blue containers



ORD. NO. SHELVES

F AB 7302 01 04

8

Cabinet with 8 shelves depth 370 mm load capacity 100 kg, 1 centre support Cabinet load capacity: 400 kg per compartment

Dimensions mm 2046x450x2000 h

ORD. NO. F AB 7302 51 04

Including: 1 cabinet ORD. NO. **F AB 7302 01 04**, 2 size 2 grey containers, 4 size 3A2 blue containers, 4 size 3 blue containers



4 mmthicknesspolycarbonatedoors



- The cabinets must be secured to the floor or to the wall
- Top shelf load capacity 80 kg
- All indicated loads are net and refer to evenly distributed weights



LENGTH = 2046 mm DEPTH = 450 mm

CABINETS SERIES PERFOM A700



RAL 7000

EXAMPLE INCLUDING:

ORD. NO.

F AB ZA01 00 01

- 1 cabinet ORD. NO. **F AB 7302 00 01** with 5 adjustable shelves, 4 perforated panels e 1 set of 95 hooks (tools excluded)
- 1 cabinet ORD. NO. **F AB 7100 01 01** with 6 adjustable shelves, 8 size 3A2 blue containers e 24 size 3 blue containers
- 1 upper shelf ORD. NO. F UZ 3040 13 07, 8 Practibox ORD. NO. F PG 1571 01 01
- 10 non-slip mattings ORD. NO. F PX 2541 00 01 with edging and corner

Dimensions mm 4092x450x2000 h

Tools excluded

















LENGTH = 2046 mm DEPTH = 450 mm

CABINETS SERIES PERFOM A700

EMPTY CABINET WITH DOORS AND CENTRE SUPPORT



ORD. NO.

F AB 7100 01 04

Load capacity: 300 kg per compartment

Dimensions mm 2046x450x1000 h

Internal dimensions of each compartment mm 995x370x850 h

The F AB 7100 series cabinets are supplied as standard with 2 floor fixing brackets, 2 wall fixing brackets and 2 levelling devices.

EMPTY CABINET WITH DOORS AND CENTRE SUPPORT



ORD. NO.

F AB 7300 00 04

Load capacity: 400 kg per compartment

Dimensions mm 2046x450x2000 h

Internal dimensions of each compartment mm 995x370x1850 h $\,$

The F AB 7300 series cabinets are supplied as standard with 4 floor fixing brackets, 4 wall fixing brackets and 4 levelling devices.

Fixing cabinets series F AB 7100 / F AB 7200

The cabinet should be fixed to the floor or to the wall. If the cabinets are placed on the top of the other, they must be secured to the wall.

EMPTY CABINET WITH DOORS AND CENTRE SUPPORT



ORD. NO.

F AB 7200 01 04

Load capacity: 300 kg per compartment

Dimensions mm 2046x450x1200 h

Internal dimensions of each compartment mm 995x370x1050 h

The F AB 7200 series cabinets are supplied as standard with 2 floor fixing brackets, 2 wall fixing brackets and 2 levelling devices.

EMPTY CABINET WITH POLYCARBONATE DOORS AND CENTRE SUPPORT



ORD. NO.

F AB 7302 00 04

Load capacity: 400 kg per compartment

Dimensions mm 2046x450x2000 h

Internal dimensions of each compartment mm 995x370x1850 h $\,$

The F AB 7302 series cabinets are supplied as standard with 4 floor fixing brackets, 4 wall fixing brackets and 4 levelling devices.

4 mm thickness polycarbonate doors

Fixing cabinets series F AB 7300 / F AB 7302

The cabinets must be secured to the floor or to the wall. If the cabinets are placed on the top of the other, they must be secured to the wall.

FULL EXTENSION SUSPENSION FOLDER FRAME FOR SUSPENSION FOLDER DIN A4

ORD. NO.

F AC 7400 00 07

The suspension folder frames are supplied with full extension guide rails (100% extension) with 30 kg load capacity

Overall dimensions: 990x370 mm

For suspension folders DIN A4

















ADJUSTABLE SHELF DEPTH 370 mm




ORD. NO.	DIM. mm	STRENGTH. BAR L	OAD CAPACITY kg
F AC 2450 01 99	995x370x35 h	0	100
F AC 2450 03 99	995x370x35 h	1	150
With 4 hooks			


The depth of this shelf is suitable for the following containers: size $3\mbox{A2}$ / size 3

This type of shelf can be assembled only if the perforated back panel is not fitted.



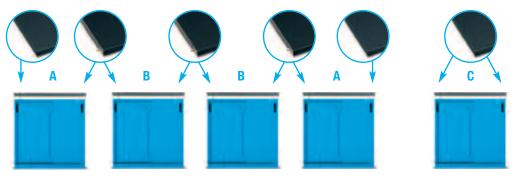






With 4 brackets, 4 screws and 4 washers

UPPER MDF TOP WITH RUBBER OR PVC COVERING DIMENSIONS 2046x450x31,5 mm H





ORD. NO. F UZ 9997 00 00

Drilling of the cabinet upper shelf for



-	■ 07
	В



ORD. NO.	
F UZ 3040 11 07	I
MDF top with rubber covering	
Side profile	
For end cabinets	
Oil-resistant rubber mat	

ORD. NO.	
F UZ 3040 12 07	ļ
MDF top with rubber covering	
No side profile	
For additional central cabinets	
Oil-resistant rubber mat	

KEY

ORD. NO.
F UZ 3040 13 07
MDF top with rubber covering
2 side profiles
For single cabinet
Oil-resistant rubber mat







LENGTH = 1500 mm DEPTH = 450 mm



FLOOR FIXING SET



- 2 "HILTI" plugs for concrete floors ≥ to classes B25/RBK250/MPA 25 N/mm²
- Recommended traction of the plug: 2.9 KN
- Plug diameter: Ø 6 mm

ORD. NO. F AG 9204 00 99

CABINET

ORD. NO.

F AB 5100 03 01

Complete with:

2 galvanised adjustable shelves Dim. mm 1500x450x1000 h

Accessories excluded

CABINET

ORD. NO.

F AB 5200 03 04

Complete with:

2 galvanised adjustable shelves Dim. mm 1500x450x1200 h

CABINET

ORD. NO.

F AB 5302 02 08

Complete with:

8 galvanised adjustable shelves 1 centre support

Dim. mm 1500x450x2000 h

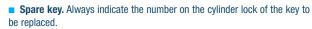
Accessories excluded







SUPPLEMENTARY PARTS •



ORD. NO. R CSC 0002 00

■ Master key. This type of key opens all the 45 and 46 series locks. ORD. NO. R CSC 0001 00









LENGTH = 1500 mm DEPTH = 450 mm (78x36 Eh)

ABINETS SERIES **PERFOM A500**



ORD. NO.

SHELVES

F AB 5100 02 04

Cabinet with 1 shelf depth 370 mm load capacity 100 kg

Without centre support

Cabinet load capacity: 600 kg. Dimensions mm 1500x450x1000 h



ORD. NO.

SHELVES

F AB 5200 03 04

2 Cabinet with 2 shelves depth 370 mm load capacity 100 kg

Without centre support

Cabinet load capacity: 600 kg. Dimensions mm 1500x450x1200 h

ORD. NO. F AB 5200 53 04

Including: 1 cabinet ORD. NO. F AB 5200 03 04, 6 size 3 blue containers



ORD. NO.

SHELVES

F AB 5100 06 04

Cabinet with 2 shelves depth 370 mm load capacity 150 kg

1 centre support

Cabinet load capacity: 600 kg. Dimensions mm 1500x450x1000 h



ORD. NO.

SHELVES

F AB 5200 08 04

Cabinet with 4 shelves depth 370 mm load capacity 150 kg

1 centre support

Cabinet load capacity: 600 kg. Dimensions mm 1500x450x1200 h

EXAMPLE INCLUDING:

ORD. NO.

F AB ZA02 00 EF

2 cabinets without doors ORD. NO. F AB 5101 00 01 with 2 adjustable shelves each

2 pairs of sliding doors ORD. NO. F AC 0210 00 08

2 upper shelves ORD. NO. F UZ 3030 11 07

Dimensions mm 3000x450x1030 h

Tools excluded





RAL 7000 F.......01 RAL 6011 F.......02







RAL 5012 F..04 RAL 7035 F..08



- We suggest to secure the cabinet to the floor or to the wall
- Top shelf load capacity 80 kg
- All indicated loads are net and refer to evenly distributed weights



LENGTH = 1500 mm DEPTH = 450 mm

CABINETS SERIES PERFOM A500



PAB 5300 02 04
Cabinet with 4 shelves depth 370 mm load capacity 100 kg
Without centre support
Cabinet load capacity: 800 kg



ORD. NO. SHELVES

F AB 5300 04 04

Cabinet with 5 shelves depth 370 mm load capacity 100 kg

Without centre support. Cabinet load capacity: 800 kg

Dimensions mm 1500x450x2000 h

ORD. NO. F AB 5300 54 04

Including: 1 cabinet ORD. NO. F AB 5300 04 04, 12 size 3 blue containers

5



ORD. NO. __ SHELVES

F AB 5300 07 04 10

Cabinet with 10 shelves depth 370 mm load capacity 150 kg, 1 centre support Cabinet load capacity: 800 kg

Dimensions mm 1500x450x2000 h

Dimensions mm 1500x450x2000 h

ORD. NO. F AB 5300 57 04

Including: 1 cabinet ORD. NO. F AB 5300 07 04, 24 size 3 blue containers



ORD. NO. SHELVES

F AB 5302 02 04

Cabinet with 8 shelves depth 370 mm load capacity 150 kg, 1 centre support Cabinet load capacity: 800 kg

8

Dimensions mm 1500x450x2000 h

ORD. NO. F AB 5302 52 04

Including: 1 cabinet ORD. NO. F AB 5302 02 04, 9 size 3 blue containers



3 mm thickness polycarbonate doors

- The cabinets must be secured to the floor or to the wall
- Top shelf load capacity 80 kg

KEY •





LENGTH = 1500 mm DEPTH = 450 mm

CABINETS SERIES PERFOM A500



EXAMPLE INCLUDING:

ORD. NO.

F AB ZA03 00 3U

2 cabinets ORD. NO. F AB 5302 00 3U, 1 centre support ORD. NO. F AC 3300 00 99

2 cabinets ORD. NO. F AB 5200 00 3U, 8 galvanised adjustable shelves ORD. NO. F AC 2250 01 99, 8 galvanised adjustable shelves ORD. NO. F AC 2650 01 99

2 upper shelves ORD. NO. F UZ 3030 31 00

2 perforated panels prepared for wall fixing (supplied without plugs) ORD. NO. F BL 1220 00 3U

Dimensions mm 6000x450x2000 h

Tools excluded











■ INFO RAL 7000 F.01 RAL 6011 F.02 RAL 5012 F.04 RAL 7035 F.08





LENGTH = 1500 mm DEPTH = 450 mm

CABINETS SERIES PERFOM A500

EMPTY CABINET WITH DOORS WITHOUT CENTRE SUPPORT



ORD. NO.

F AB 5100 00 04

Load capacity: 600 kg

Dimensions mm 1500x450x1000 h

Internal dimensions mm 1470x370x850 h

The F AB 5100 series cabinets are supplied as standard with 2 floor fixing brackets, 2 wall fixing brackets and 2 levelling devices.

EMPTY CABINET WITH DOORS WITHOUT CENTRE SUPPORT



ORD. NO.

F AB 5300 00 04

Load capacity: 800 kg

Dimensions mm 1500x450x2000 h

Internal dimensions mm 1470x370x1850 h

The F AB 5300 series cabinets are supplied as standard with 2 floor fixing brackets, 2 wall fixing brackets and 2 levelling devices.

■ Fixing cabinets series F AB 5100 / F AB 5200
The cabinet should be fixed to the floor or to the wall.
If the cabinets are placed on the top of the other, they must be secured to the wall.

EMPTY CABINET WITH DOORS WITHOUT CENTRE SUPPORT



ORD. NO.

F AB 5200 00 04

Load capacity: 600 kg

Dimensions mm 1500x450x1200 h

Internal dimensions mm 1470x370x1050 h

The F AB 5200 series cabinets are supplied as standard with 2 floor fixing brackets, 2 wall fixing brackets and 2 levelling devices.

EMPTY CABINET WITH POLYCARBONATE DOORS WITHOUT CENTRE SUPPORT



ORD. NO.

F AB 5302 00 04

Load capacity: 800 kg

Dimensions mm 1500x450x2000 h

Internal dimensions mm 1470x370x1850 h

The F AB 5302 series cabinets are supplied as standard with 2 floor fixing brackets, 2 wall fixing brackets and 2 levelling devices.

3 mm thickness polycarbonate doors

■ Fixing cabinets series F AB 5300 / F AB 5302 The cabinets must be secured to the floor or to the

wall. If the cabinets are placed on the top of the other, they must be secured to the wall.

TOP SHELF WITH 3 EDGES

ORD. NO. DIM. mm

F AC 4350 01 07 1500x450x20 h

For cabinet F AB 5100 / 5200





Oil-resistant rubber mat



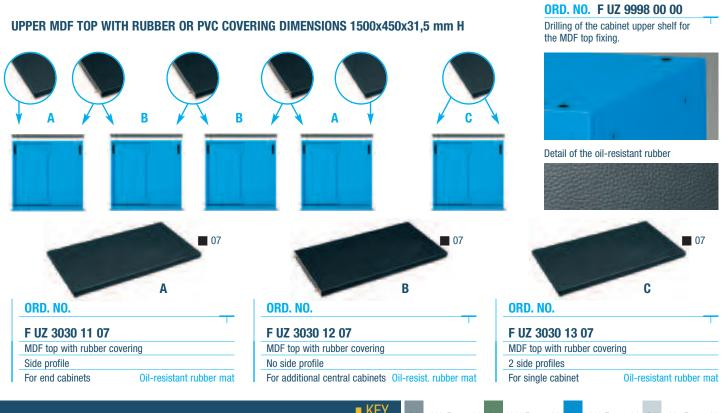
INFO •







99 **CENTRE SUPPORT FOR CABINETS** ORD. NO. REF 99 F AC 3100 00 99 Α 99 F AC 3200 00 99 В F AC 3300 00 99 C For cabinet 450 mm For cabinet 450 mm For cabinet 450 mm The centre support cannot be ordered separately depth and 1000 mm depth and 1200 mm depth and 2000 mm from the cabinet height height height







LENGTH = 1023 mm DEPTH = 450 mm

CABINETS SERIES PERFOM A300



FLOOR FIXING SET



- 2 "HILTI" plugs for concrete floors ≥ to classes B25/RBK250/MPA 25 N/mm²
- Recommended traction of the plug: 2.9 KN
- Plug diameter: Ø 6 mm

ORD. NO. F AG 9204 00 99

CABINET

ORD. NO.

F AB 3100 02 04

Complete with:

2 galvanised adjustable shelves

Dim. mm 1023x450x1000 h Tools excluded

CABINET

ORD. NO.

F AB 3200 02 01

Complete with:

2 galvanised adjustable shelves

Dim. mm 1023x450x1200 h

CABINET

ORD. NO.

F AB 3300 03 08

Complete with:

5 galvanised adjustable shelves Dim. mm 1023x450x2000 h

Tools excluded







SUPPLEMENTARY PARTS •



ORD. NO. R CSC 0002 00

■ Master key. This type of key opens all the 45 and 46 series locks. ORD. NO. R CSC 0001 00











ORD. NO.

SHELVES 1

F AB 3100 01 04

Cabinet with 1 shelf depth 370 mm load capacity 100 kg Cabinet load capacity: 600 kg

Dimensions mm 1023x450x1000 h



ORD. NO.

SHELVES 2

F AB 3100 02 04

Cabinet with 2 shelves depth 370 mm load capacity 100 kg Cabinet load capacity: 600 kg

Dimensions mm 1023x450x1000 h



ORD. NO.

SHELVES 3

F AB 3100 04 04

Cabinet with 3 shelves depth 370 mm load capacity 100 kg Cabinet load capacity: 600 kg

Dimensions mm 1023x450x1000 h

ORD. NO. F AB 3100 54 04

Including: 1 cabinet ORD. NO. **F AB 3100 04 04** 8 size 3 blue containers, 8 size 3A2 blue containers



ORD. NO.

SHELVES

F AB 3200 02 04

Cabinet with 2 shelves depth 370 mm load capacity 100 kg

Dimensions mm 1023x450x1200 h

Cabinet load capacity: 600 kg



■ We suggest to secure the cabinet to the floor or to the wall

Top shelf load capacity 80 kg

ORD. NO.

SHELVES

F AB 3200 04 04

Cabinet with 3 shelves depth 370 mm load capacity 100 kg

Cabinet load capacity: 600 kg

Dimensions mm 1023x450x1200 h

ORD. NO. F AB 3200 54 04

Including: 1 cabinet ORD. NO. **F AB 3200 04 04** 4 size 3 blue containers

The cabinet must be fixed to the floor or to the wall



ORD. NO.

SHELVES

F AB 3300 01 04

Cabinet with 4 shelves depth 370 mm load capacity 100 kg Cabinet load capacity: 800 kg

Dimensions mm 1023x450x2000 h



ORD. NO.

SHELVES

F AB 3300 03 04

Cabinet with 5 shelves depth 370 mm load capacity 100 kg Cabinet load capacity: 800 kg

Dimensions mm 1023x450x2000 h



ORD. NO.

SHELVES 6

F AB 3300 04 04

Cabinet with 6 shelves depth 370 mm load capacity 100 kg Cabinet load capacity: 800 kg

Dimensions mm 1023x450x2000 h

LENGTH = 1023 mm DEPTH = 450 mm

EMPTY CABINET WITH DOORS



ORD. NO.

F AB 3100 00 04

Cabinet load capacity: 600 kg

Dimensions mm 1023x450x1000 h

Internal dimensions mm 995x370x850 h

The F AB 3100 series cabinets are supplied as standard with 2 floor fixing brackets, 2 wall fixing brackets and 2 levelling devices.

Fixing cabinets series F AB 3100 / F AB 3200

The cabinet should be fixed to the floor or to the wall. If the cabinets are placed on the top of the other, they must be secured to the wall.

EMPTY CABINET WITH DOORS



ORD. NO.

F AB 3200 00 04

Cabinet load capacity: 600 kg

Dimensions mm 1023x450x1200 h

Internal dimensions mm 995x370x1050 h

The F AB 3200 series cabinets are supplied as standard with 2 floor fixing brackets, 2 wall fixing brackets and 2 levelling devices.

■ Fixing cabinets series F AB 3300

The cabinet must be secured to the floor or to the wall. If the cabinets are placed on the top of the other, they must be secured to the wall.

EMPTY CABINET WITH DOORS



ORD. NO.

F AB 3300 00 04


Cabinet load capacity: 800 kg

Dimensions mm 1023x450x2000 h

Internal dimensions mm 995x370x1850 h

The F AB 3300 series cabinets are supplied as standard with 2 floor fixing brackets, 2 wall fixing brackets and 2 levelling devices.

TOP SHELF WITH 3 EDGES



F AC 4150 01 07

Dimensions mm 1023x450x20 h

For cabinet F AB 3100 / 3200

ADJUSTABLE SHELF DEPTH 370 mm



UKD. NO.	_STRENGTH. BAR	R LOAD CAPACITY
F AC 2450 01 99	0	100 kg
F AC 2450 03 99	1	150 kg

With 4 hooks

The depth of this shelf is suitable for the following containers: size 3A2/size 3.

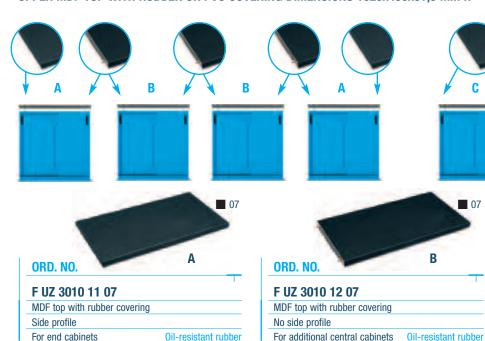
Dimensions mm 995x370x35 h



■ Containers see page **G28-G30**

■ This type of shelf can be assembled only if the **perforated back panel** is **not** fitted.

UPPER MDF TOP WITH RUBBER OR PVC COVERING DIMENSIONS 1023x450x31,5 mm H



ORD. NO. F UZ 9999 00 00

Drilling of the cabinet upper shelf for the MDF top fixing.



Detail of the oil-resistant rubber





F UZ 3010 13 07


MDF top with rubber covering

2 side profiles

For single cabinet Oil-resistant rubber

LENGTH = 1023 mm DEPTH = 450

ABINETS SERIES PERFOM A300



This type of panel is fitted inside the cabinet by means of 4 brackets complete of screws. A maximum of 4 panels can be fitted in height.

■ Hooks see page C66

ORD. NO.

LOAD CAPACITY kg

F AC 8100 01 04

25

Dimensions mm 988x13x456 h

With 4 brackets, 4 screws and 4 washers

EXAMPLE INCLUDING:

ORD. NO.

F AB 3300 S1 51

- 1 cabinet without doors ORD. NO. F AB 3301 00 04 with 6 adjustable shelves
- 1 pair of sliding doors ORD. NO. F AC 0150 00 01
- 16 size 3 blue containers ORD. NO. F PM 4151 00 04
- 12 size 3 grey containers ORD. NO. F PM 4151 00 01

Dimensions mm 1023x450x2000 h





LENGTH = 2046 mm DEPTH = 600 mm (54x27 Eh / 24x27 Eh)



FLOOR FIXING SET



- 2 "HILTI" plugs for concrete floors ≥ to classes B25/RBK250/MPA 25 N/mm²
- Recommended traction of the plug: 2.9 KN
- Plug diameter: Ø 6 mm

ORD. NO. F AG 9204 00 99

CABINET ORD. NO.

F AB 8100 08 08

Cabinet with 2 galvanised adjustable shelves

2 normal extension drawers

1 centre support

Dimensions mm 2046x600x1000 h

CABINET

ORD. NO.

F AB 8302 03 01

Cabinet with 2 perforated panels

6 galvanised adjustable shelves

3 normal extension drawers

1 centre support

Dimensions mm 2046x600x2000 h

Tools and storage containers excluded

RAL 7000 F.01 RAL 6011 F.02 RAL 5012 F.04 RAL 7035 F.08









SUPPLEMENTARY PARTS •

■ Spare key. Always indicate the number on the cylinder lock of the key to be replaced.

ORD. NO. R CSC 0002 00

■ Master key. This type of key opens all the 45 and 46 series locks. ORD. NO. R CSC 0001 00



LENGTH = 2046 mm DEPTH = 600 mm (54x27 Eh / 24x27 Eh)



ORD. NO.

DRAWERS

F AB 8100 02 04

4

Cabinet with 2 shelves depth 500 mm load capacity 100 kg

2 pair of normal extension drawers load capacity 50 kg

1 centre support

Cabinet load capacity: 600 kg per compartment

Dimensions mm 2046x600x1000 h



ORD. NO.

DRAWERS

F AB 8100 09 04

2

Cabinet with 4 shelves depth 500 mm load capacity 100 kg

2 normal extension drawers load capacity 50 kg

1 centre support

Cabinet load capacity: 600 kg per compartment

Dimensions mm 2046x600x1000 h



ORD. NO.

SHELVES

F AB 8100 11 04

Cabinet with 4 shelves depth 500 mm load capacity 100 kg

1 centre support

Cabinet load capacity: 600 kg per compartment

Dimensions mm 2046x600x1000 h



ORD. NO.

DRAWERS

F AB 8100 08 04

Cabinet with 2 shelves depth 500 mm load capacity 100 kg

2 normal extension drawers load capacity 50 kg

1 centre support

Cabinet load capacity: 600 kg per compartment

Dimensions mm 2046x600x1000 h



ORD. NO.

SHELVES

F AB 8100 10 04

2

Cabinet with 2 shelves depth 500 mm load capacity 100 kg

1 centre support

Cabinet load capacity: 600 kg per compartment

Dimensions mm 2046x600x1000 h



RAL 7000 F.01 RAL 6011 F.02 RAL 5012 F.04 RAL 7035 F.08



- If the cabinet is with drawers it must be fixed to the floor or to the wall
- Top shelf load capacity 80 kg
- Normal extension (87%)
- All indicated loads are net and refer to evenly distributed weights

Partitioning material see page **A224-A225**



LENGTH = 2046 mm DEPTH = 600 mm (54x27 Eh / 24x27 Eh)



ORD. NO. **SHELVES**

F AB 8300 01 04

Cabinet with 8 shelves depth 500 mm load capacity 100 kg

1 centre support

Cabinet load capacity: 800 kg per compartment

Dimensions mm 2046x600x2000 h



ORD. NO. **DRAWERS**

F AB 8300 02 04

Cabinet with 4 shelves depth 500 mm load capacity 100 kg

4 normal extension drawers load capacity 50 kg, 1 centre support

Cabinet load capacity: 800 kg per compartment

Dimensions mm 2046x600x2000 h



ORD. NO. **DRAWERS**

F AB 8300 09 04

Cabinet with 8 shelves depth 500 mm load capacity 100 kg

6 normal extension drawers load capacity 50 kg, 1 centre support

Cabinet load capacity: 800 kg per compartment

Dimensions mm 2046x600x2000 h



ORD. NO.

SHELVES

F AB 8302 01 04

Cabinet with 8 shelves depth 500 mm load capacity 100 kg

1 centre support

Cabinet load capacity: 800 kg per compartment

Dimensions mm 2046x600x2000 h



Partitioning material see page **A224-A225**

KEY ■

- The cabinets must be secured to the floor or to the wall
- 4 mm thickness polycarbonate doors
- Top shelf load capacity 80 kg
- Normal extension (87%)
- All indicated loads are net and refer to evenly distributed weights



EMPTY CABINET WITH DOORS AND CENTRE SUPPORT



ORD. NO.

F AB 8100 01 04

Cabinet load capacity: 600 kg per compartment

Dimensions mm 2046x600x1000 h

Internal dimensions of each compartment mm 995x500x850 h

The F AB 8100 series cabinets are supplied as standard with 2 floor fixing brackets, 2 wall fixing brackets and 2 levelling devices.

■ The drawers in the cabinet have a maximum load capacity of 350 kg regardless of the load capacity of the cabinets.

■ Fixing cabinets series F AB 8100

If one or more drawers are fitted, the cabinets must be secured to the floor or to the wall. If the cabinets are placed on the top of the other, they must be secured to the wall.

■ Fixing cabinets series F AB 8300 / F AB 8302
The cabinets must be secured to the floor or to the wall. If the cabinets are placed on the top of the other, they must be secured to the wall.

EMPTY CABINET WITH DOORS AND CENTRE SUPPORT



ORD. NO.

F AB 8300 00 04

Cabinet load capacity: 800 kg per compartment

Dimensions mm 2046x600x2000 h

Internal dimensions of each compartment mm 995x500x1850 h

The F AB 8300 series cabinets are supplied as standard with 4 floor fixing brackets, 4 wall fixing brackets and 4 levelling devices.

EMPTY CABINET WITH DOORS AND CENTRE SUPPORT



ORD. NO.

F AB 8302 00 04

Cabinet load capacity: 800 kg per compartment

Dimensions mm 2046x600x2000 h

Internal dimensions of each compartment mm 995x500x1850 h

The F AB 8302 series cabinets are supplied as standard with 4 floor fixing brackets, 4 wall fixing brackets and 4 levelling devices.

FULL EXTENSION SUSPENSION FOLDER FRAME FOR SUSPENSION FOLDER DIN A4


ORD. NO.

F AC 7500 00 07

The suspension folder frames are supplied with telescopic extension guide rails (100% extension) with 30 kg load capacity.

Overall dimensions: 990x500 mm

For suspension folders DIN A4






- 4 mm thickness polycarbonate doors
- Top shelf load capacity 80 kg
- All indicated loads are net and refer to evenly distributed weights



LENGTH = 2046 mm DEPTH = 600 mm (54x27 Eh / 24x27 Eh)



For cabinet F AB 8100



Oil-resistant rubber

ADJUSTABLE SHELF DEPTH 500 mm

ORD. NO. STRENGTH. BAR LOAD CAPACITY kg DIM. mm F AC 2500 01 99 995x500x35 h 100 F AC 2500 03 99 995x500x35 h 180

99

99

Complete with 4 hooks

The depth of this shelf is suitable for the following containers: size 4A2 / size 4 / size 4A5

■ This type of shelf can be assembled only if the perforated back panel is not fitted.



Containers see page G28-G30

size 4A2 size 4 size 4A5


ADJUSTABLE SHELF DEPTH 480 mm ORD. NO. DIM. mm

LOAD CAPACITY kg F AC 2480 07 99 995x480x35 h 50

Complete with 2 guide rails

The depth of this shelf is suitable for the following containers: size 4A2 / size 4 / size 4A5

■ This type of shelf **can** be fitted even in the presence of the perforated back panel.




size 4 size 4A5



■ Containers see page **G28-G30**



This type of panel is fitted inside the cabinet by means of 4 brackets complete of screws. A maximum of 4 panels can be fitted in the height.



■ Hooks see page C66

5012 F.......04 RAL 7035 F.......08




NORMAL AND FULL EXTENSION DRAWERS 54x27 EH



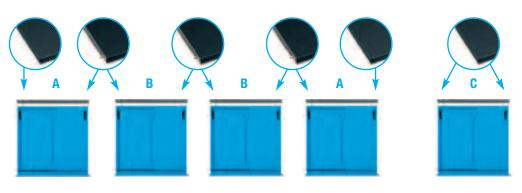
ORD. NO.	EXTENSION	
F AC 1200 00 04	NORMAL	
F AC 1250 00 04	TELESCOPIC TELESCOPIC	
Normal extension drawer load capacity: 50 kg		
Full extension drawer load	capacity: 100 kg	
Internal dimensions mm 906x447x85 h		

PAIR OF NORMAL AND FULL EXTENSION DRAWERS 24x27 EH



ORD. NO.	EXTENSION	
F AC 1600 00 04	NORMAL	
F AC 1650 00 04	TELESCOPIC	
Normal extension drawer load capacity: 50 kg		
Full extension drawer load	capacity: 60 kg	
Internal dimensions mm	396x447x85 h (each drawer)	

UPPER MDF TOP WITH RUBBER OR PVC COVERING DIMENSIONS 2046x600x31,5 mm H





ORD. NO. F UZ 9997 00 00





ORD. NO. F UZ 3170 11 07 MDF top with rubber covering Side profile For end cabinets

Oil-resistant rubber



ORD. NO.	_
F UZ 3170 12 07	'
MDF top with rubber covering	
No side profile	
For additional central cabinets	
Oil-resistant rubber	

KEY



ORD. NO.	
UIID. NO.	

F UZ 3170 13 07

MDF top with rubber covering

2 side profiles

For single cabinet

Oil-resistant rubber



Normal extension (87%)

Telescopic extension (100%)

All indicated loads are net and refer to evenly distributed weights

Partitioning material see page **A224-A225**







LENGTH = 1500 mm DEPTH = 600 mm



FLOOR FIXING SET



- 2 "HILTI" plugs for concrete floors ≥ to classes B25/RBK250/MPA 25 N/mm²
- Recommended traction of the plug: 2.9 KN
- Plug diameter: Ø 6 mm

ORD. NO. F AG 9204 00 99

CABINET

ORD. NO.

F AB 6100 06 01

Cabinet with 4 galvanised adjustable shelves

1 centre support

Dimensions mm 1500x600x1000 h

Storage containers excluded

CABINET

ORD. NO.

F AB 6302 02 08

Cabinet with 8 galvanised adjustable shelves

1 centre support

Dimensions mm 1500x600x2000 h

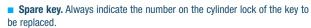
Storage containers excluded







SUPPLEMENTARY PARTS



ORD. NO. R CSC 0002 00

■ Master key. This type of key opens all the 45 and 46 series locks. ORD. NO. R CSC 0001 00



LENGTH = 1500 mm DEPTH = 600 mm

ABINETS SERIES **PERFOM A600**



ORD. NO.

SHELVES

F AB 6100 02 04

Cabinet with 1 shelf depth 500 mm load capacity 100 kg

Cabinet load capacity: 600 kg

Dimensions mm 1500x600x1000 h



ORD. NO.

SHELVES

F AB 6100 05 04

2

Cabinet with 2 shelves depth 500 mm load capacity 150 kg, 1 centre support Cabinet load capacity: 600 kg. Dimensions mm 1500x600x1000 h



ORD. NO.

SHELVES

F AB 6100 03 04

Cabinet with 2 shelves depth 500 mm load capacity 100 kg.

Cabinet load capacity: 600 kg. Dimensions mm 1500x600x1000 h

ORD. NO. F AB 6100 53 04

Including: 1 cabinet ORD. NO. F AB 6100 03 04, 4 size 4A2 blue containers



ORD. NO.

SHELVES

F AB 6100 06 04

Cabinet with 4 shelves depth 500 mm load capacity 150 kg, 1 centre support Cabinet load capacity: 600 kg

Dimensions mm 1500x600x1000 h

ORD. NO. F AB 6100 56 04

Including: 1 cabinet ORD. NO. F AB 6100 06 04, 8 size 4 grey containers



EXAMPLE INCLUDING:

ORD. NO.

F AB ZA06 00 08

- 1 cabinet ORD, NO. F AB 6100 06 08 with 4 adjus, shelves.
- 1 centre support and 8 size 4 blue containers
- 1 cabinet ORD. NO. F DF 1090 Z0 08 with lock,
- 7 drawers and partitioning set
- 1 cabinet ORD. NO. F DC 1090 ZO 08 with lock,
- 7 drawers and partitioning set
- 1 upper shelf ORD. NO. F UZ 3160 11 07
- 1 upper shelf ORD. NO. F UZ 3120 11 07
- 1 upper shelf ORD. NO. F UZ 3130 12 07

Dimensions mm 2782x600x1030 h

Tools excluded













RAL 5012 F..04 RAL 7035 F..08



- We suggest to secure the cabinet to the floor or to the wall
- Top shelf load capacity 80 kg
- All indicated loads are net and refer to evenly distributed weights



LENGTH = 1500 mm DEPTH = 600 mm



ORD. NO. ___ SHELVES

F AB 6300 02 04

Cabinet with 4 shelves depth 500 mm load capacity 100 kg

Cabinet load capacity: 800 kg

Dimensions mm 1500x600x2000 h



ORD. NO.

F AB 6300 03 04

J

SHELVES

Cabinet with 5 shelves depth 500 mm load capacity 100 kg

Cabinet load capacity: 800 kg

Dimensions mm 1500x600x2000 h

ORD. NO. F AB 6300 53 04

Including: 1 cabinet ORD. NO. **F AB 6300 03 04**, 4 size 4A2 blue containers, 8 size 4 grey containers



ORD. NO. SHELVES

F AB 6300 05 04

8

Cabinet with 8 shelves depth 500 mm load capacity 150 kg

1 centre support

Cabinet load capacity: 800 kg

Dimensions mm 1500x600x2000 h



ORD. NO.

SHELVES

F AB 6302 02 04

8

Cabinet with 8 shelves depth 500 mm load capacity 150 kg, 1 centre support Cabinet load capacity: 800 kg

Dimensions mm 1500x600x2000 h

ORD. NO. F AB 6302 52 04

Including: 1 cabinet ORD. NO. F AB 6302 02 04, 5 size 4 grey containers

RAL 7000 F.01 RAL 6011 F.02 RAL 5012 F.04 RAL 7035 F.08





- The cabinets must be secured to the floor or to the wall
- 3 mm thickness polycarbonate doors
- Top shelf load capacity 80 kg
- All indicated loads are net and refer to evenly distributed weights





EXAMPLE INCLUDING:

ORD. NO.

F AB ZA07 00 50

- 1 cabinet without doors ORD. NO. F AB 6301 00 08 with 8 adjustable shelves, 1 centre support and 9 size 3 blue containers, 1 pair of doors ORD. NO. F AC 0255 00 04
- 1 cabinet without doors ORD. NO. F AB 6301 00 08 with 3 adjustable shelves, 1 pair of doors ORD. NO. F AC 0255 00 04 Dimensions mm 3000x600x2000 h

Tools excluded













- The cabinets must be secured to the floor or to the wall
- 3 mm thickness polycarbonate doors
- Top shelf load capacity 80 kg





LENGTH = 1500 mm DEPTH = 600 mm

CABINETS SERIES PERFOM A600

EMPTY CABINET WITH DOORS WITHOUT CENTRE SUPPORT



F AB 6100 00 04

Cabinet load capacity: 600 kg

Dimensions mm 1500x600x1000 h

Internal dimensions mm 1470x500x850 h

The FAB 6100 series cabinets are supplied as standard with 2 floor fixing brackets, 2 wall fixing brackets and 2 levelling devices.

Fixing cabinets series F AB 6100

Ideally the cabinet should be fixed to the floor or to the wall. If the cabinets are placed on the top of the other, they must be secured to the wall.

Fixing cabinets series F AB 6300 / F AB 6302

The cabinets must be secured to the floor or to the wall. If the cabinets are placed on the top of the other, they must be secured to the wall.

EMPTY CABINET WITH DOORS WITHOUT CENTRE SUPPORT



ORD. NO.

F AB 6300 00 04

Cabinet load capacity: 800 kg

Dimensions mm 1500x600x2000 h

Internal dimensions mm 1470x500x1850 h

The FAB 6300 series cabinets are supplied as standard with 2 floor fixing brackets, 2 wall fixing brackets and 2 levelling devices.

EMPTY CABINET WITH POLYCARBONATE DOORS WITHOUT CENTRE SUPPORT



F AB 6302 00 04

Cabinet load capacity: 800 kg

Dimensions mm 1500x600x2000 h

Internal dimensions mm 1470x500x1850 h

The FAB 6302 series cabinets are supplied as standard with 2 floor fixing brackets, 2 wall fixing brackets and 2 levelling devices.

CENTRE SUPPORT FOR CABINET

ORD. NO. REF F AC 3500 00 99 Α F AC 3600 00 99


The centre support cannot be ordered separately from the cabinet.

99

For cabinet 600 mm depth and 1000 mm height

99 For cabinet

600 mm depth and 2000 mm height



- KEY =
 - The cabinets must be secured to the floor or to the wall
 - 3 mm thickness polycarbonate doors

 - All indicated loads are net and refer to evenly distributed weights















ADJUSTABLE SHELF DEPTH 500 mm



F AC 2700 01 99

Complete with 4 hooks

The depth of this shelf is suitable for the following containers:

size 4A2 / size 4 / size 4A5

Dimensions mm 1470x500x35 h



size 4A2







100

This type of shelf can only be used if there is no centre support.

Containers see page G28-G30

ADJUSTABLE SHELF DEPTH 500 mm



150

ORD. NO.

F AC 2300 01 99

Complete with 4 hooks

The depth of this shelf is suitable for the following containers: size 4A2 / size 4 / size 4A5

Dimensions mm 722x500x35 h



size 4A2





size 4A5

■ This type of shelf can **only** be used when there is a centre support.

■ Containers see page G28-G30

TOP SHELF WITH 3 EDGES

ORD. NO.

F AC 4400 01 07

Dimensions mm 1500x600x20 h

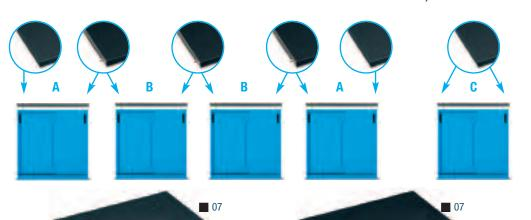
For cabinet F AB 6100





Oil-resistant rubber

UPPER MDF TOP WITH RUBBER OR PVC COVERING DIMENSIONS 1500x600x31,5 mm H





ORD. NO. F UZ 9998 00 00

the MDF top fixing.

Drilling of the cabinet upper shelf for

Detail of the oil-resistant rubber





ORD. NO.

F UZ 3160 11 07

MDF top with rubber covering Side profile

For end cabinets Oil-resistant rubber

ORD. NO.

F UZ 3160 12 07

MDF top with rubber covering

No side profile

For additional central cabinets Oil-resistant rubber

ORD. NO.

F UZ 3160 13 07

MDF top with rubber covering

2 side profiles

For single cabinet Oil-resistant rubber





В











LENGTH = 1023 mm DEPTH = 600 mm (24x27 Eh)



FLOOR FIXING SET



- 2 "HILTI" plugs for concrete floors ≥ to classes B25/RBK250/MPA 25 N/mm²
- Recommended traction of the plug: 2.9 KN
- Plug diameter: Ø 6 mm

ORD. NO. F AG 9204 00 99

CABINET

ORD. NO.

F AB 4100 08 01

Cabinet with 2 galvanised adjustable shelves

1 centre support

Dimensions mm 1023x600x1000 h

CABINET

ORD. NO.

F AB 4300 02 08

Cabinet with 8 galvanised adjustable shelves

1 centre support

Dimensions mm 1023x600x2000 h

Accessories excluded







SUPPLEMENTARY PARTS =



ORD. NO. R CSC 0002 00

■ Master key. This type of key opens all the 45 and 46 series locks. ORD. NO. R CSC 0001 00



LENGTH = 1023 mm DEPTH = 600 mm (24x27 Eh)

S SERIES **PERFOM A400**



ORD. NO. **DRAWERS**

F AB 4100 02 04

2

Cabinet with 2 shelves depth 500 mm load capacity 100 kg

2 normal extension drawers load capacity 50 kg, 1 centre support

Cabinet load capacity: 600 kg. Dimensions mm 1023x600x1000 h



ORD. NO. **SHELVES**

F AB 4100 07 04

Cabinet with 1 shelf depth 500 mm load capacity 100 kg, without centre support Cabinet load capacity: 600 kg. Dimensions mm 1023x600x1000 h



ORD. NO. **DRAWERS**

F AB 4100 03 04

Cabinet with 4 shelves depth 500 mm load capacity 100 kg

2 normal extension drawers load capacity 50 kg, 1 centre support

Cabinet load capacity: 600 kg. Dimensions mm 1023x600x1000 h



ORD. NO. F AB 4100 08 04 **SHELVES**

Cabinet with 2 shelves depth 500 mm load capacity 100 kg, without centre support Cabinet load capacity: 600 kg. Dimensions mm 1023x600x1000 h



EXAMPLE INCLUDING:

RAL 5012 + RAL 7035

ORD. NO.

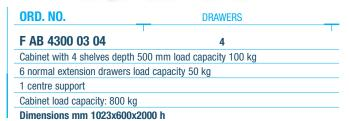
F AB ZA09 00 50

- 1 cabinet without doors ORD. NO. F AB 4101 00 08 with 2 adjustable shelves, 1 pair of sliding doors ORD. NO. F AC 0110 00 04
- 1 cabinet without doors ORD. NO. F AB 4101 01 08 with 1 centre support, 1 pair of sliding doors ORD. NO. F AC 0110 00 04, 8 normal ext. drawers ORD. NO. F AC 1100 00 04 with 6 partitioning set, 8 full extension drawers ORD. NO. F AC 1150 00 04 with 6 partitioning set
- 1 cabinet with doors ORD. NO. F AB 4150 01 50 with 2 adjustable shelves, 1 cabinet with doors ORD. NO. F AB 4140 01 50 with 2 adjustable shelves
- 1 cabinet without doors ORD. NO. F AB 4301 00 08 with 4 adjustable shelves, 1 pair of sliding doors ORD. NO. F AC 0150 00 04, 4 perforated panels ORD. NO. F BL 1220 00 04
- 1 set of 95 hooks ORD. NO. F BL 9517 00 99 (tools are excluded), 2 upper shelves ORD. NO. F UZ 3140 11 07

LENGTH = 1023 mm DEPTH = 600 mm (24x27 Eh)









ORD. NO.	DRAWERS	
F AB 4300 09 04	4	
Cabinet with 8 shelves depth 500 mm load capacity 100 kg		
4 normal extension drawers load capacity 50 kg		
1 centre support		
Cabinet load capacity: 800 kg		
Dimensions mm 1023x600x2000 h		




ORD. NO. **SHELVES** F AB 4300 11 04 Cabinet with 4 shelves depth 500 mm load capacity 100 kg Without centre support Cabinet load capacity: 800 kg Dimensions mm 1023x600x2000 h



ORD. NO.	SHELVES	
F AB 4300 12 04	5	
Cabinet with 5 shelves depth 500 mm load capacity 100 kg		
Without centre support		
Cabinet load capacity: 800 kg		
Dimensions mm 1023x600x2	000 h	





- The cabinets must be secured to the floor or to the wall
- Top shelf load capacity 80 kg
- Normal extension (87%)
- Telescopic extension (100%)
- All indicated loads are net and refer to evenly distributed weights



TS SERIES **PERFOM A400**

EMPTY CABINET WITH DOORS WITHOUT CENTRE SUPPORT



ORD. NO.

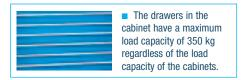
F AB 4100 00 04

Cabinet load capacity: 600 kg

Dimensions mm 1023x600x1000 h

Internal dimensions mm 995x500x850 h

The FAB 4100 series cabinets are supplied as standard with 2 floor fixing brackets, 2 wall fixing brackets and 2 levelling devices.



Fixing cabinets series F AB 4100

If one or more drawers are fitted, the cabinets must be secured to the floor or to the wall. If the cabinets are placed on the top of the other, they must be secured to the wall.

Fixing cabinets series F AB 8300 / F AB 8302 The cabinets must be secured to the floor or to the wall. If the cabinets are placed on the top of the other, they must be secured to the wall.

EMPTY CABINET WITH DOORS WITHOUT CENTRE SUPPORT



ORD. NO.

F AB 4300 00 04


Cabinet load capacity: 800 kg

Dimensions mm 1023x600x2000 h

Internal dimensions mm 995x500x1850 h

The F AB 4300 series cabinets are supplied as standard with 2 floor fixing brackets, 2 wall fixing brackets and 2 levelling devices.

CENTRE SUPPORT FOR CABINET



ORD. NO.	REF.
F AC 3150 00 99	Α
F AC 3350 00 99	В

■ The centre support cannot be ordered separately from the cabinet.

TOP SHELF WITH 3 EDGES

ORD. NO.

F AC 4250 01 07

Dimensions mm 1023x600x20 h

For cabinet F AB 4100















- The cabinets must be secured to the floor or to the wall
- Top shelf load capacity 80 kg
- All indicated loads are net and refer to evenly distributed weights



LENGTH = 1023 mm DEPTH = 600 mm (24x27 Eh)

CABINETS SERIES PERFOM A400



The depth of this shelf is suitable for the following containers: size 4A2 / size 4 / size 4A5

- This type of shelf can **only** be used when there is a centre support.
- Containers see page G28-G30







size 4A2

size 4

size 4A5

99 **ADJUSTABLE SHELF** DEPTH 500 mm ORD. NO. STRENGTH. BAR LOAD CAPACITY kg DIM. mm F AC 2500 01 99 995x500x35 h 0 100 F AC 2500 03 99 995x500x35 h 180 Complete with 4 hooks

The depth of this shelf is suitable for the following containers: size 4A2 / size 4 / size 4A5

- This type of shelf can **only** be used if there is **no centre support** and **no** perforated back panel.
- Containers see page G28-G30







size 4A2

size 4

size 4A5



Complete with 2 guide rails

The depth of this shelf is suitable for the following containers: size 4A2 / size 4 / size 4A5

- This type of shelf **can** be fitted even in the presence of the perforated back panel without centre support.
- Containers see page G28-G30








size 4A2

size 4

size 4A5



■ This type of panel is fitted inside the cabinet by means of 4 brackets complete of screws. A maximum of 4 panels can be fitted in height.



■ Hooks see page C66














NORMAL AND FULL EXTENSION DRAWERS 24x27 EH



ORD. NO.	EXTENSION
F AC 1100 00 04	NORMAL
F AC 1150 00 04	TELESCOPIC
Normal extension drawer load capacity: 50 kg Full extension drawer load capacity: 100 kg	

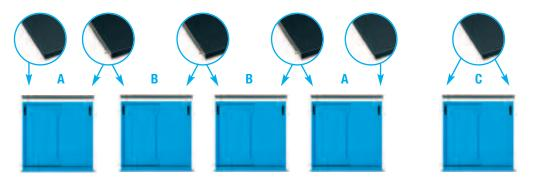
Internal dimensions mm 396x447x85 h


PAIR OF NORMAL AND FULL EXTENSION DRAWERS 24x27 EH



ORD. NO.	EXTENSION	
F AC 1600 00 04	NORMAL	
F AC 1650 00 04	TELESCOPIC	
Normal extension drawer load capacity: 50 kg		
Full extension drawer load capacity: 60 kg		
Internal dimensions mm 396x447x85 h (for each drawer)		

UPPER MDF TOP WITH RUBBER OR PVC COVERING DIMENSIONS 1023x600x31,5 mm H





ORD. NO. F UZ 9999 00 00

Drilling of the cabinet upper shelf for





ORD. NO
F UZ 3140 11 07
MDF top with rubber covering
Side profile
For end cabinets
Oil-resistant rubber



ORD. NO.	
F UZ 3140 12 07	I
MDF top with rubber covering	
No side profile	
For additional central cabinets	
Oil-resistant rubber	

KEY



l	ORD. NO.
	F UZ 3140 13 07
l	MDF top with rubber covering
ı	2 side profiles
ı	For single cabinet
ı	Oil-registant rubber



Normal extension (87%)

■ Telescopic extension (100%)

All indicated loads are net and refer to evenly distributed weights

Partitioning material see page A224-A225







LENGTH = 700 mm DEPTH = 270 mm



FLOOR FIXING SET



- 2 "HILTI" plugs for concrete floors ≥ to classes B25/RBK250/MPa 25 N/mm²
- Recommended traction of the plug: 2.9 KN
- Plug diameter: Ø 6 mm

ORD. NO. F AG 9204 00 99

CABINET ORD. NO.

F AK 2040 52 08

Complete with:

6 shelves depth 235 mm (50 kg)

4 back plinths for containers

24 size 1 blue containers

12 size 2 grey containers

Dim. mm 700x270x1000 h

CABINET ORD. NO.

F AK 1066 54 08

Complete with:

12 shelves depth 235 mm (50 kg)

7 back plinths for containers

42 size 1 blue containers

24 size 2 grey containers Dim. mm 700x270x1655 h

CABINET ORD. NO.

F AK 2080 53 04

Complete with:

12 shelves depth 235 mm (50 kg) 52 size 2 grey containers

Dim. mm 700x270x2000 h









■ Master key. This type of key opens all the 45 and 46 series locks. ORD. NO. R CSC 0001 00













ORD. NO. **SHELVES**

F AK 2040 51 04

Cabinet with 8 shelves depth 235 mm load capacity 50 kg

9 back plinths for containers, 54 size 1 blue containers

Cabinet load capacity: 450 kg

Dimensions mm 700x270x1000 h



ORD. NO. **SHELVES**

F AK 1040 51 04

Cabinet with 8 shelves depth 235 mm load capacity 50 kg

9 back plinths for containers, 54 size 1 blue containers

Cabinet load capacity: 450 kg

Dimensions mm 700x270x1000 h



ORD. NO. **SHELVES**

F AK 1040 53 04

Cabinet with 5 shelves depth 235 mm load capacity 50 kg

24 size 2 grey containers

Cabinet load capacity: 450 kg

Dimensions mm 700x270x1000 h



ORD. NO. **SHELVES**

F AK 2040 52 04

Cabinet with 6 shelves depth 235 mm load capacity 50 kg

4 back plinths for cont., 24 size 1 blue containers, 12 size 2 grey containers Cabinet load capacity: 450 kg

Dimensions mm 700x270x1000 h



ORD. NO.

SHELVES

F AK 2040 53 04

5 Cabinet with 5 shelves depth 235 mm load capacity 50 kg

24 size 2 grey containers

Cabinet load capacity: 450 kg

Dimensions mm 700x270x1000 h



ORD. NO.

SHELVES

F AK 1040 52 04

Cabinet with 6 shelves depth 235 mm load capacity 50 kg

4 back plinths for cont., 24 size 1 blue containers, 12 size 2 grey containers Cabinet load capacity: 450 kg

Dimensions mm 700x270x1000 h

KEY

RAL 7000 F.01 RAL 6011 F.02 RAL 5012 F.04 RAL 7035 F.08

The cabinets must be secured to the floor or to the wall

Top shelf load capacity 50 kg



LENGTH = 700 mm DEPTH = 270 mm







ORD. NO.

F AK 2066 54 04

12

Cabinet with 12 shelves depth 235 mm load capacity 50 kg 7 back plinths for containers,

42 size 1 blue containers, 24 size 2 grey containers Cabinet load capacity: 500 kg

Dimensions mm 700x270x1655 h

ORD. NO.

SHELVES

F AK 1066 54 04

12

Cabinet with 12 shelves depth 235 mm load capacity 50 kg 7 back plinths for containers,

42 size 1 blue containers, 24 size 2 grey containers Cabinet load capacity: 500 kg

Dimensions mm 700x270x1655 h

ORD. NO.

F AK 1066 63 04

Cabinet with 1 Practibox frame 1500 mm in height, 2 ORD. NO. F PG 1071 01 01, 4 ORD. NO. F PG 1571 01 01, 3 ORD. NO. F PG 2071 01 01, 1 ORD. NO. F PG 2571 01 01, 1 ORD. NO. F PG 3071 01 01

Cabinet load capacity: 500 kg

Dimensions mm 700x270x1655 h



ORD. NO.

SHELVES

F AK 2080 52 04

15

Cabinet with 15 shelves depth 235 mm load capacity 50 kg 9 back plinths for containers,

54 size 1 blue containers, 28 size 2 grey containers Cabinet load capacity: 500 kg

Dimensions mm 700x270x2000 h



ORD. NO.

SHELVES

F AK 1080 52 04

15

Cabinet with 15 shelves depth 235 mm load capacity 50 kg 9 back plinths for containers,

54 size 1 blue containers, 28 size 2 grey containers Cabinet load capacity: 500 kg

Dimensions mm 700x270x2000 h



ORD. NO.

F AK 1080 58 04

Cabinet with 1 Practibox frame 1750 mm in height, 1 ORD. NO. F PG 1071 01 01, 6 ORD. NO. F PG 1571 01 01, 2 ORD. NO. F PG 2071 01 01, 2 ORD. NO. F PG 2571 01 01, 1 ORD. NO. F PG 3071 01 01

Cabinet load capacity: 500 kg

Dimensions mm 700x270x2000 h








Top shelf load capacity 50 kg






ORD. NO. CABINET LOAD CAPACITY kg F AK 2080 00 04 500

Dim. mm 700x270x2000 h Internal dim. mm 650x235x1885 h

The F AK 2080 series cabinets are supplied as

standard with 2 floor fixing brackets, 2 wall fixing brackets and 2 levelling devices.



ORD. NO. CABINET LOAD CAPACITY kg F AK 2066 00 04 500

Dim. mm 700x270x1655 h

Internal dim. mm 650x235x1535 h

The F AK 2066 series cabinets are supplied as standard with 2 floor fixing brackets, 2 wall fixing brackets and 2 levelling devices.





ORD. NO. CABINET LOAD CAPACITY kg

F AK 2040 00 04

450

Dim. mm 700x270x1000 h

Internal dim. mm 650x235x885 h

The F AK 2040 series cabinets are supplied as standard with 2 floor fixing brackets, 2 wall fixing brackets and 2 levelling devices.



EMPTY CABINET WITH DOORS 02 04 08 Ш 655 ORD. NO. CABINET LOAD CAPACITY kg F AK 1066 00 04 500 Dim. mm 700x270x1655 h Internal dim. mm 650x235x1535 h

The F AK 1066 series cabinets are supplied as standard with 2 floor fixing brackets, 2 wall fixing brackets and 2 levelling devices.

The cabinets must be secured to the floor or to the wall.

EMPTY CABINET WITH DOORS



ORD. NO. CABINET LOAD CAPACITY kg

450

F AK 1040 00 04 Dim. mm 700x270x1000 h

Internal dim. mm 650x235x885 h

The serie F AK 1040 series cabinets are supplied as standard with 2 floor fixing brackets, 2 wall fixing brackets and 2 levelling devices.

ADJUSTABLE SHELF DEPTH 235 mm

brackets and 2 levelling devices.

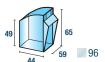




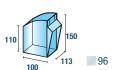
PRACTIBOX

PRACTIBOX











ORD. NO. F PG 1071 01 01

Drawer unit with 9 compartments

Dimensions mm 600x51x77 h



ORD. NO.

F PG 1571 01 01

Drawer unit with 6 compartments

Dimensions mm 600x98x112 h



1 01

ORD. NO.

F PG 2071 01 01

Drawer unit with 5 compartments

Dimensions mm 600x138x164 h

RAL 7000 F..01







www.famispa.com


PRACTIBOX



II II 01



RAL 5012



ORD. NO.

F PG 0541 00 01

Practibox frame

for cabinets series F AK 1066 / 2066

Dimensions mm 600x41x1500 h

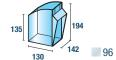
ORD. NO.

F PG 0551 00 01

Practibox frame

for cabinets series F AK 1080 / 2080

Dimensions mm 600x41x1750 h





ORD. NO.

F PG 2571 01 01

Drawer unit with 4 compartments

Dimensions mm 600x174x206 h





ORD. NO.

F PG 3071 01 01

Drawer unit with 3 compartments

Dimensions mm 600x206x240 h



PRACTIBOX can be stacked and assembled into the frame.

INFO





PERFOM

CABINETS SERIES PERFOM













SUPPLEMENTARY PARTS

Spare key. Always indicate the number on the cylinder lock of the key to

be replaced.

ORD. NO. R CSC 0002 00

Master key. This type of key opens all the 45 and 46 series locks.

ORD. NO. R CSC 0001 00









Locker with 3 compartments

3 point locking

ORD. NO.

F AN 5010 01 51

Cabinet with cylinder lock

Dimensions mm 585x402x1750 h



Replacement lock with 2 keys:

■ Pair of replacement rods with accessories: ORD. NO. R XAN 0002 99

ORD. NO. R CSR 0025 00











WIDTH = 1023 mm DEPTH = 555 mm

SERIES PERFOM GS110



Locker with fixed upper shelf, 3 height-adjustable lateral shelves and fixed separation panel.





ORD. NO.

F AN 1101 01 01

Cabinet with cylinder lock

Dimensions mm 1023x555x2000 h











Replacement lock with 2 keys:

Pair of replacement rods with accessories:

ORD. NO. R CSR 0011 00 ORD. NO. R XAC 0010 99











Standard colours

blue RAL 5012 + grey RAL 7000 F 51

Locker with fixed shelves and fixed separation panel

ORD. NO.	ACCESSORIES	DIMENSIONS mm	
F AN 1201 01 51	without feet	585x500x1750 h	
F AN 1201 07 51	with feet	585x500x1950 h	
cylinder lock			
ORD. NO.	40050000050	D. 1. 1. 1. 1. 1. 1. 1. 1. 1. 1. 1. 1. 1.	
UND. NO.	ACCESSORIES	DIMENSIONS mm	
F AN 1201 11 51	ACCESSORIES	585x500x1750 h	<u> </u>
			<u> </u>



SUPPLEMENTARY PARTS





Replacement locking mechanism: ORD. NO. R CSR 0024 00



The plastic legs are supplied unassembled



With compartment for helmet







Locker with height-adjustable shelf for helmet



Standard colours

blue RAL 5012 + grey RAL 7000 F 51





ORD. NO.	COMPARTMENTS NO.	ACCESSORIES	DIMENSIONS mm
F AN 1302 01 51	2	without feet	610x500x1750 h
F AN 1302 07 51	2	with feet	610x500x1950 h
F AN 1303 01 51	3	without feet	900x500x1750 h
F AN 1303 07 51	3	with feet	900x500x1950 h
F AN 1304 01 51	4	without feet	1195x500x1750 h
F AN 1304 07 51	4	with feet	1195x500x1950 h
ovlinder look			

cylinder lock

ORD. NO.	COMPARTMENTS NO.	ACCESSORIES	DIMENSIONS mm
F AN 1302 11 51	2	without feet	610x500x1750 h
F AN 1302 17 51	2	with feet	610x500x1950 h
F AN 1303 11 51	3	without feet	900x500x1750 h
F AN 1303 17 51	3	with feet	900x500x1950 h
F AN 1304 11 51	4	without feet	1195x500x1750 h
F AN 1304 17 51	4	with feet	1195x500x1950 h

locking mechanism

SUPPLEMENTARY PARTS •



■ The plastic legs are supplied unassembled



- Replacement lock with 2 keys:
- Replacement locking mechanism:

ORD. NO. R CSR 0018 00 ORD. NO. R CSR 0024 00





With slanting top and compartment for helmet







Standard colours

blue RAL 5012 + grey RAL 7000 F 51



Locker with height-adjustable shelf for helmet

ORD. NO.	COMPARTMENTS NO.	ACCESSORIES	DIMENSIONS mm
F AN 2302 01 51	2	without feet	610x500x1940 h
F AN 2302 07 51	2	with feet	610x500x2140 h
F AN 2303 01 51	3	without feet	900x500x1940 h
F AN 2303 07 51	3	with feet	900x500x2140 h
F AN 2304 01 51	4	without feet	1195x500x1940 h
F AN 2304 07 51	4	with feet	1195x500x2140 h

cylinder lock

ORD. NO.	COMPARTMENTS NO.	ACCESSORIES	DIMENSIONS mm
F AN 2302 11 51	2	without feet	610x500x1940 h
F AN 2302 17 51	2	with feet	610x500x2140 h
F AN 2303 11 51	3	without feet	900x500x1940 h
F AN 2303 17 51	3	with feet	900x500x2140 h
F AN 2304 11 51	4	without feet	1195x500x1940 h
F AN 2304 17 51	4	with feet	1195x500x2140 h



locking mechanism

ORD. NO. R CSR 0018 00 Replacement lock with 2 keys: ■ Replacement locking mechanism: ORD. NO. R CSR 0024 00



180/200 mm

The plastic legs are supplied unassembled







51





Locker with height-adjustable shelf for helmet



Standard colours

blue RAL 5012 + grey RAL 7000 F 51





ORD. NO.	COMPARTMENTS NO.	ACCESSORIES	DIMENSIONS mm
F AN 1402 01 51	2	without feet	805x500x1750 h
F AN 1402 07 51	2	with feet	805x500x1950 h
F AN 1403 01 51	3	without feet	1195x500x1750 h
F AN 1403 07 51	3	with feet	1195x500x1950 h

cylinder lock

ORD. NO.	COMPARTMENTS NO.	ACCESSORIES	DIMENSIONS mm
F AN 1402 11 51	2	without feet	805x500x1750 h
F AN 1402 17 51	2	with feet	805x500x1950 h
F AN 1403 11 51	3	without feet	1195x500x1750 h
F AN 1403 17 51	3	with feet	1195x500x1950 h

locking mechanism

RAL 5012 + RAL 7000 F......51



The plastic legs are supplied unassembled



- Replacement lock with 2 keys:
- ART. R CSR 0018 00 Replacement locking mechanism: ART. R CSR 0024 00





With slanting top and compartment for helmet







Standard colours

blue RAL 5012 + grey RAL 7000 F 51



Locker with height-adjustable shelf for helmet

51

ORD. NO.	COMPARTMENTS NO.	ACCESSORIES	DIMENSIONS mm
F AN 2402 01 51	2	without feet	805x500x1940 h
F AN 2402 07 51	2	with feet	805x500x2140 h
F AN 2403 01 51	3	without feet	1195x500x1940 h
F AN 2403 07 51	3	with feet	1195x500x2140 h
cylinder lock			

ORD. NO.	COMPARTMENTS NO.	ACCESSORIES	DIMENSIONS mm
F AN 2402 11 51	2	without feet	805x500x1940 h
F AN 2402 17 51	2	with feet	805x500x2140 h
F AN 2403 11 51	3	without feet	1195x500x1940 h
F AN 2403 17 51	3	with feet	1195x500x2140 h



SUPPLEMENTARY PARTS



locking mechanism

Replacement lock with 2 keys:


Replacement locking mechanism:

ART. R CSR 0018 00 ART. R CSR 0024 00



The plastic legs are supplied unassembled







Locker with fixed shelf and adjustable separation panel







ORD. NO.	COMPARTMENTS NO.	ACCESSORIES	DIMENSIONS mm
F AN 1502 01 51	2	without feet	805x500x1750 h
F AN 1502 07 51	2	with feet	805x500x1950 h
F AN 1503 01 51	3	without feet	1195x500x1750 h
F AN 1503 07 51	3	with feet	1195x500x1950 h

cylinder lock

ORD. NO.	COMPARTMENTS NO.	ACCESSORIES	DIMENSIONS mm
F AN 1502 11 51	2	without feet	805x500x1750 h
F AN 1502 17 51	2	with feet	805x500x1950 h
F AN 1503 11 51	3	without feet	1195x500x1750 h
F AN 1503 17 51	3	with feet	1195x500x1950 h

locking mechanism



The plastic legs are supplied unassembled



- Replacement lock with 2 keys:
- ART. R CSR 0018 00 Replacement locking mechanism: ART. R CSR 0024 00



UNIT WIDTH = 400 mm DEPTH = 500 mm

SERIES PERFOM GS150



With compartment for helmet







Standard colours

blue RAL 5012 + grey RAL 7000 F 51



 Locker with fixed shelf for helmet and adjustable separation panel

51

ORD. NO.	COMPARTMENTS NO.	ACCESSORIES	DIMENSIONS mm
F AN 1502 31 51	2	without feet	805x500x1750 h
F AN 1502 37 51	2	with feet	805x500x1950 h
F AN 1503 31 51	3	without feet	1195x500x1750 h
F AN 1503 37 51	3	with feet	1195x500x1950 h
cylinder lock			

ORD. NO.	COMPARTMENTS NO.	ACCESSORIES	DIMENSIONS mm
F AN 1502 41 51	2	without feet	805x500x1750 h
F AN 1502 47 51	2	with feet	805x500x1950 h
F AN 1503 41 51	3	without feet	1195x500x1750 h
F AN 1503 47 51	3	with feet	1195x500x1950 h

180/ 200 mm

SLIPPI FMENTARY PARTS



locking mechanism

- Replacement lock with 2 keys:
- Replacement locking mechanism:

ART. R CSR 0018 00 ART. R CSR 0024 00



■ The plastic legs are supplied unassembled



51





Locker with fixed shelf and adjustable separation panel







ORD. NO.	COMPARTMENTS NO.	ACCESSORIES	DIMENSIONS mm
F AN 2502 01 51	2	without feet	805x500x1940 h
F AN 2502 07 51	2	with feet	805x500x2140 h
F AN 2503 01 51	3	without feet	1195x500x1940 h
F AN 2503 07 51	3	with feet	1195x500x2140 h

cylinder lock

ORD. NO.	COMPARTMENTS NO.	ACCESSORIES	DIMENSIONS mm
F AN 2502 11 51	2	without feet	805x500x1940 h
F AN 2502 17 51	2	with feet	805x500x2140 h
F AN 2503 11 51	3	without feet	1195x500x1940 h
F AN 2503 17 51	3	with feet	1195x500x2140 h

locking mechanism

RAL 5012 + RAL 7000 F......51



The plastic legs are supplied unassembled



SUPPLEMENTARY PARTS •

- Replacement lock with 2 keys:Replacement locking mechanism:
- ART. R CSR 0018 00 ART. R CSR 0024 00



UNIT WIDTH = 400 mm DEPTH = 500 mm

SERIES PERFOM GS250



With slanting top and compartment for helmet







Standard colours


blue RAL 5012 + grey RAL 7000 F 51



Locker with fixed shelf for helmet and adjustable separation panel

ORD. NO.	COMPARTMENTS NO.	ACCESSORIES	DIMENSIONS mm
F AN 2502 31 51	2	without feet	805x500x1940 h
F AN 2502 37 51	2	with feet	805x500x2140 h
F AN 2503 31 51	3	without feet	1195x500x1940 h
F AN 2503 37 51	3	with feet	1195x500x2140 h
cylinder lock			

ORD. NO.	COMPARTMENTS NO.	ACCESSORIES	DIMENSIONS mm
F AN 2502 41 51	2	without feet	805x500x1940 h
F AN 2502 47 51	2	with feet	805x500x2140 h
F AN 2503 41 51	3	without feet	1195x500x1940 h
F AN 2503 47 51	3	with feet	1195x500x2140 h



51 180/ 200 mm



locking mechanism

Replacement lock with 2 keys:

ART. R CSR 0018 00 Replacement locking mechanism: ART. R CSR 0024 00



The plastic legs are supplied unassembled



51





Locker with fixed shelf and fixed separation panel



Standard

blue RAL 5012 + grey RAL 7000 F 51





ORD. NO.	COMPARTMENTS NO.	ACCESSORIES _	DIMENSIONS mm
F AN 1602 01 51	2	without feet	805x500x1750 h
F AN 1602 07 51	2	with feet	805x500x1950 h
F AN 1603 01 51	3	without feet	1195x500x1750 h
F AN 1603 07 51	3	with feet	1195x500x1950 h

cylinder lock

ORD. NO.	COMPARTMENTS NO.	ACCESSORIES	DIMENSIONS mm
F AN 1602 11 51	2	without feet	805x500x1750 h
F AN 1602 17 51	2	with feet	805x500x1950 h
F AN 1603 11 51	3	without feet	1195x500x1750 h
F AN 1603 17 51	3	with feet	1195x500x1950 h

locking mechanism

RAL 5012 + RAL 7000 F......51



The plastic legs are supplied unassembled



- Replacement lock with 2 keys:
- ART. R CSR 0018 00 Replacement locking mechanism: ART. R CSR 0024 00





With slanting top



Locker with fixed shelf and fixed separation panel





51

ORD. NO.	COMPARTMENTS NO.	ACCESSORIES	DIMENSIONS mm
F AN 2602 01 51	2	without feet	805x500x1940 h
F AN 2602 07 51	2	with feet	805x500x2140 h
F AN 2603 01 51	3	without feet	1195x500x1940 h
F AN 2603 07 51	3	with feet	1195x500x2140 h

cylinder lock

ORD. NO.	COMPARTMENTS NO.	ACCESSORIES	DIMENSIONS mm
F AN 2602 11 51	2	without feet	805x500x1940 h
F AN 2602 17 51	2	with feet	805x500x2140 h
F AN 2603 11 51	3	without feet	1195x500x1940 h
F AN 2603 17 51	3	with feet	1195x500x2140 h
locking mechanism			

■ SUPPLEMENTARY PARTS



Replacement lock with 2 keys:Replacement locking mechanism:

ART. R CSR 0018 00 ART. R CSR 0024 00



180/ 200 mm

> The plastic legs are supplied unassembled





51





Locker with fixed shelf and fixed separation panel







ORD. NO.	COMPARTMENTS NO.	ACCESSORIES	DIMENSIONS mm
F AN 1701 01 51	1	without feet	585x500x1750 h
F AN 1701 07 51	1	with feet	585x500x1950 h
F AN 1702 01 51	2	without feet	1145x500x1750 h
F AN 1702 07 51	2	with feet	1145x500x1950 h

cylinder lock





The plastic legs are supplied unassembled



SUPPLEMENTARY PARTS •

- Replacement lock with 2 keys:
- Pair of replacement rods with accessories: ART. R.

ART. R CSR 0029 00 ART. R XAN 0002 99



UNIT WIDTH = 585 mm DEPTH = 500 mm

SERIES PERFOM GS180





Locker with fixed shelf and fixed separation panel.



Standard colours

blue RAL 5012 + grey RAL 7000 F 51



51

ORD. NO.	COMPARTMENTS NO.	ACCESSORIES	DIMENSIONS mm
F AN 1801 01 51	1	without feet	585x500x1750 h
F AN 1801 07 51	1	with feet	585x500x1950 h
F AN 1802 01 51	2	without feet	1145x500x1750 h
F AN 1802 07 51	2	with feet	1145x500x1950 h

cylinder lock

ORD. NO.	COMPARTMENTS NO.	ACCESSORIES	DIMENSIONS mm
F AN 1801 11 51	1	without feet	585x500x1750 h
F AN 1801 17 51	1	with feet	585x500x1950 h
F AN 1802 11 51	2	without feet	1145x500x1750 h
F AN 1802 17 51	2	with feet	1145x500x1950 h
locking mechanism			



SUPPLEMENTARY PARTS



Replacement lock with 2 keys:

Replacement locking mechanism:

ART. R CSR 0018 00 ART. R CSR 0024 00



The plastic legs are supplied unassembled.







■ Locker with 2 vertical compartments placed one on top of the other



Standard colours

blue RAL 5012 + grey RAL 7000 F 51



	51						
	1110	-	15	5		•	
			-	Ш			
			STATE OF THE PERSON NAMED IN				-
			M		1	T	•
			44.00	Save an		K.	
180/ 200 mm		parent —				1	
1	-				6	100	

ORD. NO.	COMPARTMENTS NO.	ACCESSORIES	DIMENSIONS mm
F AN 1904 01 51	2x2	without feet	610x500x1750 h
F AN 1904 07 51	2x2	with feet	610x500x1950 h
F AN 1906 01 51	2x3	without feet	900x500x1750 h
F AN 1906 07 51	2x3	with feet	900x500x1950 h
F AN 1908 01 51	2x4	without feet	1195x500x1750 h
F AN 1908 07 51	2x4	with feet	1195x500x1950 h

cylinder lock

ORD. NO.	COMPARTMENTS NO.	ACCESSORIES	DIMENSIONS mm
F AN 1904 11 51	2x2	without feet	610x500x1750 h
F AN 1904 17 51	2x2	with feet	610x500x1950 h
F AN 1906 11 51	2x3	without feet	900x500x1750 h
F AN 1906 17 51	2x3	with feet	900x500x1950 h
F AN 1908 11 51	2x4	without feet	1195x500x1750 h
F AN 1908 17 51	2x4	with feet	1195x500x1950 h

locking mechanism

SUPPLEMENTARY PARTS =



The plastic legs are supplied unassembled




- Replacement lock with 2 keys:
- Replacement locking mechanism: AF

ART. R CSR 0017 00 ART. R CSR 0022 00



SERIES PERFOM FS700/730













ORD. NO.	COMPARTMENTS NO	ACCESSORIES	DIMENSIONS mm
F AM 7010 01 (08 14	without feet	2025x500x1750* h
F AM 7012 01 0	08 14	with feet	2025x500x1950* h
F AM 7310 01 (08 14	without feet	2325x500x1750** h
F AM 7312 01 0	08 14	with feet	2325x500x1950** h

cylinder lock

*with 1000 mm long shelves **with 1300 mm long shelves

ORD. NO.	С	OMPARTMENTS NO.	ACCESSORIES	DIMENSIONS mm
F AM 7020 01	08	14	without feet	2025x500x1750* h
F AM 7022 01	08	14	with feet	2025x500x1950* h
F AM 7320 01	08	14	without feet	2325x500x1750** h
F AM 7322 01	08	14	with feet	2325x500x1950** h

locking mechanism

*with 1000 mm long shelves **with 1300 mm long shelves

SUPPLEMENTARY PARTS





Replacement locking mechanism:

ART. R CSR 0017 00 ART. R CSR 0022 00



The plastic legs are supplied unassembled



UNIT WIDTH = 300/400 mm DEPTH = 500 mm

SERIES PERFOM FS1000/1100/1200







The plastic legs are supplied unassembled



SUPPLEMENTARY PARTS

- Replacement lock with 2 keys:
- ART. R CSR 0017 00 ART. R CSR 0022 00 Replacement locking mechanism:



SERIES **PERFOM FS1000/1100/1200**

ORD. NO.	COMPARTMENTS NO.	ACCESSORIES	DIMENSIONS mm
F AM 1025 01 51	2x5	without feet	610x500x1750 h
F AM 1025 07 51	2x5	with feet	610x500x1950 h
F AM 1035 01 51	3x5	without feet	900x500x1750 h
F AM 1035 07 51	3x5	with feet	900x500x1950 h
F AM 1045 01 51	4x5	without feet	1195x500x1750 h
F AM 1045 07 51	4x5	with feet	1195x500x1950 h

cylinder lock

ORD. NO.	COMPARTMENTS NO.	ACCESSORIES	DIMENSIONS mm
F AM 1025 11 51	2x5	without feet	610x500x1750 h
F AM 1025 17 51	2x5	with feet	610x500x1950 h
F AM 1035 11 51	3x5	without feet	900x500x1750 h
F AM 1035 17 51	3x5	with feet	900x500x1950 h
F AM 1045 11 51	4x5	without feet	1195x500x1750 h
F AM 1045 17 51	4x5	with feet	1195x500x1950 h

locking mechanism





ORD. NO.	COMPARTMENTS NO.	ACCESSORIES	DIMENSIONS mm
F AM 1124 01 51	2x4	without feet	610x500x1750 h
F AM 1124 07 51	2x4	with feet	610x500x1950 h
F AM 1134 01 51	3x4	without feet	900x500x1750 h
F AM 1134 07 51	3x4	with feet	900x500x1950 h
F AM 1144 01 51	4x4	without feet	1195x500x1750 h
F AM 1144 07 51	4x4	with feet	1195x500x1950 h

cylinder lock

ORD. NO.	COMPARTMENTS NO.	ACCESSORIES	DIMENSIONS mm
F AM 1124 11 51	2x4	without feet	610x500x1750 h
F AM 1124 17 51	2x4	with feet	610x500x1950 h
F AM 1134 11 51	3x4	without feet	900x500x1750 h
F AM 1134 17 51	3x4	with feet	900x500x1950 h
F AM 1144 11 51	4x4	without feet	1195x500x1750 h
F AM 1144 17 51	4x4	with feet	1195x500x1950 h

locking mechanism

ORD. NO.	COMPARTMENTS NO.	ACCESSORIES	DIMENSIONS mm
F AM 1214 01 51	1x4	without feet	415x500x1750 h
F AM 1214 07 51	1x4	with feet	415x500x1950 h
F AM 1224 01 51	2x4	without feet	805x500x1750 h
F AM 1224 07 51	2x4	with feet	805x500x1950 h
F AM 1234 01 51	3x4	without feet	1195x500x1750 h
F AM 1234 07 51	3x4	with feet	1195x500x1950 h

cylinder lock

ORD. NO.	COMPARTMENTS NO.	ACCESSORIES	DIMENSIONS mm
F AM 1214 11 51	1x4	without feet	415x500x1750 h
F AM 1214 17 51	1x4	with feet	415x500x1950 h
F AM 1224 11 51	2x4	without feet	805x500x1750 h
F AM 1224 17 51	2x4	with feet	805x500x1950 h
F AM 1234 11 51	3x4	without feet	1195x500x1750 h
F AM 1234 17 51	3x4	with feet	1195x500x1950 h

locking mechanism



SUPPLEMENTARY PARTS



Replacement lock with 2 keys:

Replacement locking mechanism:
 ART. R Communication

ART. R CSR 0017 00 ART. R CSR 0022 00



The plastic legs are supplied unassembled



DEPTH = 300 mm

SERIES PERFOM GS/FS

SINGLE-SIDED AND DOUBLE-SIDED BENCHES

Solid bench made from welded tubolar steel with adjustable legs. The 300 mm deep seating area is covered with plastic profiles.





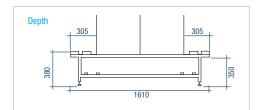
SINGLE-SIDED BENCHES

ORD. NO.	LOCKER WIDTH mm
F AM 9010 00 01	585
F AM 9020 00 01	610
F AM 9030 00 01	805
F AM 9040 00 01	900
F AM 9050 00 01	1145
F AM 9060 00 01	1195

F AIVI 9040 00 01	900	
F AM 9050 00 01	1145	
F AM 9060 00 01	1195	
Depth 305		
		
8		

DOUBLE-SIDED BENCHES

ORD. NO.	LOCKER WIDTH mm
F AM 9110 00 01	585
F AM 9120 00 01	610
F AM 9130 00 01	805
F AM 9140 00 01	900
F AM 9150 00 01	1145
F AM 9160 00 01	1195





Example of using single-sided benches

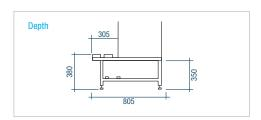
SINGLE-SIDED AND DOUBLE-SIDED BENCHES WITH SHOE STORAGE FACILITY

Solid bench made from welded tubolar steel with adjustable legs. The 300 mm deep seating area is covered with plastic profiles. A handy shoe storage facility is located under the bench.



SINGLE-SIDED BENCHES

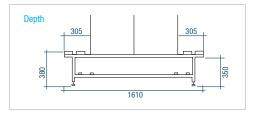
ORD. NO.	LOCKER WIDTH mm	
F AM 9010 01 01	585	
F AM 9020 01 01	610	
F AM 9030 01 01	805	
F AM 9040 01 01	900	
F AM 9050 01 01	1145	
F AM 9060 01 01	1195	





DOUBLE-SIDED BENCHES

ORD. NO	LOCKER WIDTH mm	
F AM 9110 01 01	585	
F AM 9120 01 01	610	
F AM 9130 01 01	805	
F AM 9140 01 01	900	
F AM 9150 01 01	1145	
F AM 9160 01 01	1195	





Example of using double-sided benches

RAL 7000 F.......01











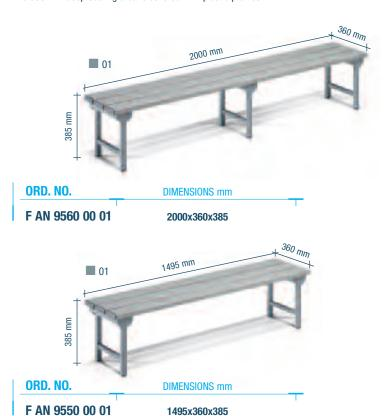





DEPTH = 360 mm

2000 - 1500 - 1000 mm BENCHES

Solid bench made from welded tubolar steel with adjustable legs. The 360 mm deep seating area is covered with plastic profiles.



1495x360x385



Shoe holder made from 3 mm thickness heat-shaped plastic. Handy for storing shoes inside lockers.




INFO


SERIES PERFOM GS/FS



Example of using benches



ORD. NO. **DIMENSIONS** mm F AN 9540 00 01 1000x360x385



F AN 9320 00 04 100x1008

Waterproof umbrella holder with plug for draining water. The waterproof fabric and watertight plastic prevent water from leaking and keeps the locker and its contents dry.













PERFOM

SERIES PERFOM GS/FS

PAIR OF BASE PLINTHS

Pair of galvanised steel base plinths. Bolted to the locker.



F AM 9000 00 99

50x498x100

This pair of base plinths can be used with the following series of lockers:

F AN 1200 / F AN 1300 / F AN 1400 / F AN 1500 / F AN 1600 F AN 1700 / F AN 1800 / F AN 1900 / F AN 2300 / F AN 2400 F AN 2500 / F AN 2600 / F AM 1000 / F AM 1100 / F AM 1200 F AM 7000 / F AM 7300



Example of using the pair of base plinths



REPLACEMENT LOCKING MECHANISM

ORD. NO.

R CSR 0022 00

Suitable for lockers series:

F AN 1900 / F AM 1000 / F AM 1100 / F AM 1200 / F AM 7000 / F AM 7300



ORD. NO.

KEY WITH NUMBER FROM

R CSR 0017 00

25000 - 26999

Suitable for lockers series

F AN 1900 / F AM 1000 / F AM 1100 / F AM 1200 / F AM 7000 / F AM 7300

REPLACEMENT LOCK WITH 2 KEYS

ORD. NO.

KEY WITH NUMBER FROM

R CSR 0011 00

R XAC 0010 99

45000 - 46999

PAIR OF REPLACEMENT RODS WITH ACCESSORIES SUITABLE FOR LOCKERS SERIES

ORD. NO.

F AN 1100

PAIR OF PLASTIC LEGS

Pair of plastic legs in polypropylene, can be height-adjusted from 180 to 200 mm.



ORD. NO.	COLOUR	DIMENSIONS mm
F RR 2310 00 01	grey RAL 7000	135x500x180/200
F RR 2310 00 07	black RAL 9011	135x500x180/200

This pair of plastic legs can be used with the following series of lockers: F AN 1200 / F AN 1300 / F AN 1400 / F AN 1500 / F AN 1600 / F AN 1700 F AN 1800 / F AN 1900 / F AN 2300 / F AN 2400 / F AN 2500 / F AN 2600 F AM 1000 / F AM 1100 / F AM 1200 / F AM 7000 / F AM 7300



Example of using a pair of plastic legs



REPLACEMENT LOCKING MECHANISM

ORD. NO.

R CSR 0024 00

Suitable for lockers series:

F AN 1000 / F AN 1200 / F AN 1300 / F AN 2300 / F AN 1400 / F AN 2400 / F AN 1500 / F AN 2500 / F AN 1600 / F AN 2600 / F AN 1800

REPLACEMENT LOCK WITH 2 KEYS



ORD. NO.

KEY WITH NUMBER FROM

R CSR 0018 00

25000 - 26999

Suitable for lockers series

F AN 1200 / F AN 1300 / F AN 2300 / F AN 1400 / F AN 2400 / F AN 1500 / F AN 2500 / F AN 1600 / F AN 2600 / F AN 1800

REPLACEMENT LOCK WITH 2 KEYS

ORD. NO.

KEY WITH NUMBER FROM

R CSR 0025 00

45000 - 46999

PAIR OF REPLACEMENT RODS WITH ACCESSORIES ORD. NO. SUITABLE FOR LOCKERS SERIES

R XAN 0002 99

F AN 5000

REPLACEMENT LOCK WITH 2 KEYS

ORD. NO.

KEY WITH NUMBER FROM

R CSR 0029 00

25000 - 26999

PAIR OF REPLACEMENT RODS WITH ACCESSORIES

ORD. NO.

SUITABLE FOR LOCKERS SERIES

R XAN 0002 99

F AN 1700



REPLACEMENT LOCKS

 ORD. NO.
 KEY WITH NUMBER FROM

 R CSC 0004 00
 25000 - 26999

 R CSC 0002 00
 45000 - 46999

Always specify the number indicated on the cylinder lock when ordering replacement keys.

